

# **LCFF Budget Overview for Parents**

Local Educational Agency (LEA) Name: Sacramento Academic & Vocational Academy - EGUSD

CDS Code: 3467314 0137281

School Year: 2023-24 LEA contact information:

Ashley Madden

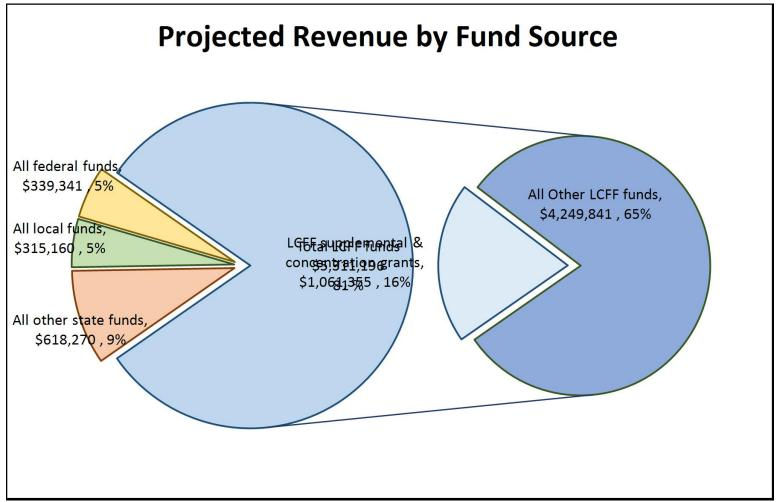
Principal

ashley.madden@gcccharters.org

916-428-3200

School districts receive funding from different sources: state funds under the Local Control Funding Formula (LCFF), other state funds, local funds, and federal funds. LCFF funds include a base level of funding for all LEAs and extra funding - called "supplemental and concentration" grants - to LEAs based on the enrollment of high needs students (foster youth, English learners, and low-income students).

# **Budget Overview for the 2023-24 School Year**

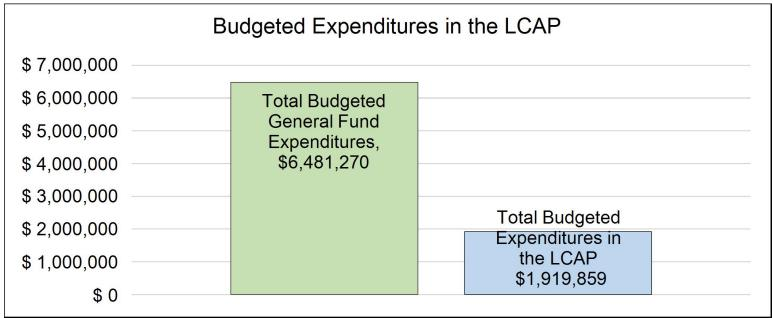


This chart shows the total general purpose revenue Sacramento Academic & Vocational Academy - EGUSD expects to receive in the coming year from all sources.

The text description for the above chart is as follows: The total revenue projected for Sacramento Academic & Vocational Academy - EGUSD is \$6,583,967, of which \$5,311,196 is Local Control Funding Formula (LCFF), \$618,270 is other state funds, \$315,160 is local funds, and \$339,341 is federal funds. Of the \$5,311,196 in LCFF Funds, \$1,061,355 is generated based on the enrollment of high needs students (foster youth, English learner, and low-income students).

## **LCFF Budget Overview for Parents**

The LCFF gives school districts more flexibility in deciding how to use state funds. In exchange, school districts must work with parents, educators, students, and the community to develop a Local Control and Accountability Plan (LCAP) that shows how they will use these funds to serve students.



This chart provides a quick summary of how much Sacramento Academic & Vocational Academy - EGUSD plans to spend for 2023-24. It shows how much of the total is tied to planned actions and services in the LCAP.

The text description of the above chart is as follows: Sacramento Academic & Vocational Academy - EGUSD plans to spend \$6,481,270 for the 2023-24 school year. Of that amount, \$1,919,859 is tied to actions/services in the LCAP and \$4,561,411 is not included in the LCAP. The budgeted expenditures that are not included in the LCAP will be used for the following:

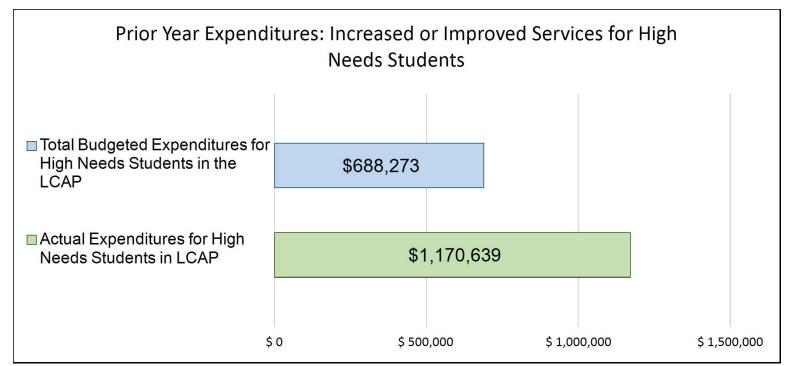
Funds to support regular school activities such as administrative salaries, Special Education, building rents/leases, building maintenance expenses and administrative salaries as well as other general fund expenses that are not specific to LCAP goals.

# Increased or Improved Services for High Needs Students in the LCAP for the 2023-24 School Year

In 2023-24, Sacramento Academic & Vocational Academy - EGUSD is projecting it will receive \$1,061,355 based on the enrollment of foster youth, English learner, and low-income students. Sacramento Academic & Vocational Academy - EGUSD must describe how it intends to increase or improve services for high needs students in the LCAP. Sacramento Academic & Vocational Academy - EGUSD plans to spend \$1,147,425 towards meeting this requirement, as described in the LCAP.

## **LCFF Budget Overview for Parents**

# Update on Increased or Improved Services for High Needs Students in 2022-23



This chart compares what Sacramento Academic & Vocational Academy - EGUSD budgeted last year in the LCAP for actions and services that contribute to increasing or improving services for high needs students with what Sacramento Academic & Vocational Academy - EGUSD estimates it has spent on actions and services that contribute to increasing or improving services for high needs students in the current year.

The text description of the above chart is as follows: In 2022-23, Sacramento Academic & Vocational Academy - EGUSD's LCAP budgeted \$688,273 for planned actions to increase or improve services for high needs students. Sacramento Academic & Vocational Academy - EGUSD actually spent \$1,170,639 for actions to increase or improve services for high needs students in 2022-23.

The difference between the budgeted and actual expenditures of \$482,366 had the following impact on Sacramento Academic & Vocational Academy - EGUSD's ability to increase or improve services for high needs students:

Expenses exceeded budgeted expenditures.



Diploma Today. Career Tomorrow!

# **Local Control and Accountability Plan**

The instructions for completing the Local Control and Accountability Plan (LCAP) follow the template.

Local Educational Agency (LEA) Name	Contact Name and Title	Email and Phone
Sacramento Academic & Vocational Academy - EGUSD	· ·	ashley.madden@gcccharters.org 916-428-3200

# **Plan Summary [2023-24]**

#### **General Information**

A description of the LEA, its schools, and its students in grades transitional kindergarten–12, as applicable to the LEA.

Sacramento Academic and Vocational Academy (SAVA) - EGUSD is a 7-12th grade charter school located in the city of Elk Grove. It is one of nine charter schools operated and overseen by Gateway Community Charters, a 501c3 non-profit charter management organization (CMO). SAVA is designed to deliver a comprehensive educational program through various instructional structures (i.e., independent study, online, career-focused, project-based learning, CTE, and concurrent enrollment in community college, when appropriate). Though all students in grades 7 through 12 may benefit from the program, SAVA's primary focus is on working with underserved students whose academic needs have not been met by the traditional education environment. SAVA maximizes instructional and support services to a diverse and academically challenged student population using a non-classroom-based model of instructional delivery. Although SAVA is an independent study program, the school functions as a hybrid model where most students are on campus two to three days a week taking part in different classes or in individual meetings with their assigned teacher of record. The school is unique in that all graduates are required to complete at least twenty credits (four quarters) of career and technical education (CTE) classes in order to earn a diploma. As a school, we believe that preparing students with career focused skills is essential to success after high school and educating students through a hybrid leanring model is one key step in preparing our students for future success.

The El Dorado Charter SELPA supports SAVA in meeting the needs of students with disabilities by providing professional learning to staff and administrators, Alternative Dispute Resolution tools and assistance, facilitation of root cause analysis for Program Indicator Review and other Special Education accountability measures, and access to program specialists and other technical experts to assist with specific student needs.

#### **Reflections: Successes**

A description of successes and/or progress based on a review of the California School Dashboard (Dashboard) and local data.

Current state and local school data for the 2021-2022 school year shows success in the following areas:

Local performance indicators regarding school culture are strong. Staff surveys as well as student, parent and community surveys show a strong collaborative culture where students feel safe and the community see's the positive impact the school is making for students in the Sacramento region. 97% percent of students surveyed feel that they are cared about and treated respectfully at SAVA. In the current school year, we were selected as a National Showcase School for our "Capturing Kids' Hearts" program. As a National Showcase school, other schools throughout the region will come visit our campus to learn best practices about creating a positive school culture. Our students are also asked to participate in conferences throughout the region to talk about the safe, positive culture at SAVA.

One year graduation rate data showed that 78.1 % of eligible seniors graduated during the 2021-2022 school year. This is a successful data point as the graduation rate for SAVA has had a steady increase over the past few years.

SAVA offered the following opportunities for students to increase student engagement an enhance learning opportunities: Community Job Shadow Days, CTE classes, leadership classes, and mentoring opportunities. In addition to these student opportunities, SAVA has also worked this year to engage parents with our school and with their student's education. To support parent engagement we have provided quarterly parent workshops and added a parent liaison position.

## **Reflections: Identified Need**

A description of any areas that need significant improvement based on a review of Dashboard and local data, including any areas of low performance and significant performance gaps among student groups on Dashboard indicators, and any steps taken to address those areas.

SAVA's EGUSD CAASPP proficiency levels for both math and ELA are focus areas for improvement. The average new student enrolling at SAVA tests three to four years below grade level on both math and reading diagnostic tests upon enrollment. SAVA will put a strong focus on writing, literacy and math. SAVA will have an action plan focused on increasing proficiency levels for students across all subgroups and plans to invest significant time and dollars into professional development training for teachers and curriculum geared towards helping student achieve proficiency in these key areas.

SAVA is also focused on increasing the one year graduation rate for our seniors. Intervention processes have been put in place through the creation of the schools Coherence action plan to support increasing the school's graduation rate. SAVA will also implement more live instruction classes specifically around Math and English to support our students in these two subjects and to increase over all learning and CAASPP scores. SAVA will continue to use our school improvement plan to focus on data driven math cycles of inquiry with instructional staff and to share best practices.

## **LCAP Highlights**

A brief overview of the LCAP, including any key features that should be emphasized.

SAVA has a special and unique mission and vision of educating under-served, socio-economically disadvantaged students as a school of choice in Sacramento. The majority of students who enroll as new SAVA students have core academic skills three to four years below grade level, on average. The SAVA leadership team and school stakeholders have collaborated throughout this year and identified the following areas of focus that have been incorporated into the LCAP:

- 1. Interventions for students who are credit deficient and achieving far below grade level in Reading/ELA & Math.
- 2. Interventions/on-site support classes targeted for EL students.
- 3. Dedicate resources towards professional development for standards-aligned instructional strategies
- 4. Hire positions dedicated to serving underserved students
- 5. Implement on-site math classes and support labs
- 6. Increase CTE offerings
- 7. Increase student who are "Prepared" on the CCI indicator

## **Comprehensive Support and Improvement**

An LEA with a school or schools eligible for comprehensive support and improvement must respond to the following prompts.

#### Schools Identified

A list of the schools in the LEA that are eligible for comprehensive support and improvement.

Sacramento Academic and Vocational Academy (SAVA) - EGUSD

## Support for Identified Schools

A description of how the LEA has or will support its eligible schools in developing comprehensive support and improvement plans.

SAVA was notified that the school entered Comprehensive Support and Improvement status in January 2023 due to the 2022 four- and five-year graduation rate being 69.2%. It is 6% lower than the last reporting year in 2019. While the one-year average is above the 68% goal, the school's 3-year average is below it, thus making the school eligible for CSI. In June of 2023, SAVA school leadership, including Instructional

Coaches and teachers, conducted a needs assessment and root cause analysis using external and internal data, to evaluate current school practices and procedures that impact graduation rates. The School Leadership Team also reviewed relevant research from the What Works Clearinghouse to learn about current research and best practices for improving graduation rates and increasing student engagement.

Needs Assessment: During the leadership team meetings, multiple sources of data were analyzed including four and five year graduation rate, DASS one-year graduation rate, CAASPP data, ELPAC data, i-Ready Diagnostic data, credit acquisition, fiscal reports, suspension data, and family and student surveys. Once the data was recorded and analyzed, the team determined possible next steps for the improvement plan in four areas: Instructional Program to support College and Career Readiness, Progress Monitoring and Evidence of Impact, School Climate, and Shared Leadership.

#### Possible Resource and Practice Inequities:

- Clear identification and alignment of students' expected cohort per Calpads and alignment with the student graduation plan
- Clear communication to all stakeholders on the graduation expectations and individual student graduation plan
- Access to instructional support when the student is not making satisfactory progress toward completion
- Access to mental health and academic advisory services
- Access to educational options and services after school hours and during school recesses, such as winter and summer breaks

#### Identified Interventions:

- Update graduation plan template to align with Calpads graduation cohort information for each individual student
- Counselor reviews and updates all graduation plans and meets with graduate students on a regular basis
- Provide structured and timely academic advisory supports to students and regular communication to students and their families regarding graduation requirements and a student's individual status
- Provide targeted instruction for all 4th and 5th year graduates if not meeting their graduation goal, specifically for English Language Arts and Mathematics. This includes extra time on campus to close the learning gaps.
- Provide opportunities for 24-hour mental health services throughout the regular and extended school year

## Monitoring and Evaluating Effectiveness

A description of how the LEA will monitor and evaluate the plan to support student and school improvement.

The LEA employs a robust system to monitor and evaluate the plan aimed at supporting student and school improvement. SAVA will work with an external entity to finalize the school improvement plan and monitor implementation at regular intervals throughout the school year. Firstly, regular data collection and analysis will be conducted to assess the progress and effectiveness of the implemented strategies. This includes reviewing academic performance data, attendance records, discipline reports, and other relevant metrics. The LEA utilizes a combination of formative and summative assessments to gauge student growth and proficiency levels. Additionally, ongoing classroom

observations and instructional walkthroughs will be conducted to evaluate the implementation of instructional practices aligned with the improvement plan.

The LEA also values input from various stakeholders. SAVA will actively seek feedback from teachers, administrators, students, parents, and community members through surveys, focus groups, and meetings. This feedback is used to gauge satisfaction levels, identify areas of concern, and make necessary adjustments to the support plan.

Furthermore, the LEA will engage in regular communication and collaboration with school leadership teams. This involves scheduled meetings to review progress, share best practices, and address any emerging challenges. By maintaining an open and transparent line of communication, the LEA ensures that all stakeholders are informed and engaged in the improvement process. Ultimately, the comprehensive monitoring and evaluation practices serve to inform decision-making, foster accountability, and support the ongoing improvement of students and schools within the CSI program.

# **Engaging Educational Partners**

A summary of the process used to engage educational partners and how this engagement was considered before finalizing the LCAP.

September 2022 - LCAP goals and action shared with staff and other stakeholders at School site Council

November 2022 - CSP and LCAP plans discussed at school staff meeting, staff feedback provided

February 2023 - LCAP survey made available to the public on SAVA website and School Site Council input gathered

March 2023 - Review LCAP progress with School Site Council

March 2023- School staff discussion and feedback on 2023 LCAP draft

Sacramento Academic and Vocational Academy has included parents, community members, students, staff members, and other stakeholders in the following manner during the 2022-2023 school year: At the beginning of the school year, school administration met with the school staff and community stakeholders at the School Site Council meeting to review LCAP goals and action items. Throughout the 2022-2023 school year, updates and progress reports on LCAP were made available to stakeholders through School Site Council, and other parent engagement events. Student and parent groups were provided a survey to gather feedback on the progress of the LCAP goals and to provide input on future LCAP goals in March of 2023.

The following data sources were made available to stakeholders related to the state priorities and used by the LEA to inform the LCAP goal setting process: Graduation rate projections, Retention rates, ELPAC data, EL Reclassification rates, CTE enrollment, local assessments: iReady and CAASPP testing results.

After receiving feedback from these groups, the school leadership team made revisions and completed all required annual updates to the LCAP plan taking into consideration the input from the various stakeholder groups (March-May 2023). This draft was then submitted to Gateway Community Charters leadership for additional input (May 2023). The final draft of the LCAP was then presented for an initial public hearing on June 20, 2023 and final approval on June 20, 2023.

#### A summary of the feedback provided by specific educational partners.

A majority of this year's feedback focused on meeting the social emotional needs and CCI Preparedness of SAVA students. Stakeholders want to see us creating an environment where students are provided opportunities for learning that are hands-on and engaging and offer as many extracurricular opportunities as possible to help students connect with each other and with SAVA staff. Specifically, School Site Council students, guardians and staff input focused on the increased anxiety and depression of students during this school year and the need for support in SEL, and hands-on courses (including CTE, Arts and Project Based Learning). The School Site Council also discussed ways to

increase parent involvement and engagement at SAVA. Other stakeholder input included SAVA community partners, staff and administration and included feedback on increasing College and Career Ready students. This input focused on providing staff the materials and skills needed for teaching students workforce readiness, increasing our pathway options, dual enrollment, and the increased offers of college readiness tests (SAT, ASVAB).

#### A description of the aspects of the LCAP that were influenced by specific input from educational partners.

The majority of this year's feedback focused on the social emotional needs of SAVA students aligning with Goal 3, which focuses on specific actions to support engagement and retention. There was also overwhelming feedback for increased opportunities for students to experience hands-on learning and goal setting relating to college and career preparation. Goal 3 actions fund professional development for staff to implement effective SEL strategies, Goal 1 allocates dollars for updated instructional materials and supplies for CTE, Art, and project-based learning classes. Goal 2 actions include professional development and resources that also support learning loss and close the achievement gap. Stakeholders also supported funding for field trips and stakeholder engagement events to increase family awareness and support for student opportunities to take college and career preparatory tests (ie ASVAB, PSAT, SAT).

## **Goals and Actions**

## Goal

Goal #	Description
1	SAVA will develop College and Career Ready students (priority 1, 2, 4, 7).

#### An explanation of why the LEA has developed this goal.

SAVA will ensure that all students are provided learning opportunities that will foster college and career ready young adults. LEA wide, literacy and math skills are below proficient for large numbers of students. Multiple supports are needed to guide student success including offering a wide range of instructional programming and academic interventions to close achievement gaps.

# **Measuring and Reporting Results**

Metric	Baseline	Year 1 Outcome	Year 2 Outcome	Year 3 Outcome	Desired Outcome for 2023–24
Teachers are appropriately assigned and fully credentialed (priority1 A)	All teachers are appropriately credentialed.	All teachers are appropriately credentialed.	All teachers are appropriately credentialed.		All teachers appropriately credentialed.
All Students have access to standards aligned materials (priority 1B, 2A)	All students currently have access to standards aligned materials. Additional standards aligned curriculum options are needed for science and CTE courses	All students currently have access to standards aligned materials. CTE pathways are 75% standards-aligned and complete.	All students currently have access to standards aligned materials. CTE pathways are 90% standards-aligned and complete.		All students will have access to multiple standards aligned curriculum options for all subjects areas.
School facilities are in good repair (priority 1C)	School facilities are kept and maintained in good repair	School facilities are kept and maintained in good repair	School facilities are kept and maintained in good repair		School facilities will be in good repair

Metric	Baseline	Year 1 Outcome	Year 2 Outcome	Year 3 Outcome	Desired Outcome for 2023–24
EL Language Acquistion Programs (priority 2B, 7B)	EL Language Acquisition Programs are available to all students who qualify	EL Language Acquisition Programs are available to all students who qualify, 60% of those eligible participated in ELD programs.	Data not available yet		All qualified EL's will particpate in EL Language Aquisition Programs throughout the school year
EL Professional Learning (priority 2B)	Internal and exteranl targeted PD to supprt EL's available to all school staff including teachers, administrators and paraeducators	ELD Specialist attended GLAD trainings.	ELD specialist trainined in English 3D and district wide PD for ELD supports.		All certificated staff will receive targeted PD focused on EL's each school year
Programs to support Foster Youth, Homeless, SED, SPED (priority 7B, C)	Provide school supplies for students in need (classroom supplies, technology)  Home visits by student support specialists and counselors  One on one and small group tutoring  Food donations from local food banks delivered by the school  Technology (chromebooks and	Provide school supplies for all students in need (classroom supplies, technology)  Home visits followed intervention process.  One on one and small group tutoring is offered to all students.  School received multiple food donations from organizations.  Technology (chromebooks and	Provide school supplies for all students in need (classroom supplies, technology)  Home visits followed intervention process.  One on one and small group tutoring is offered to all students.  School received multiple food donations from organizations.  Technology (chromebooks and		Basic school needs (supplies, technology, food and clothing through community resources) will be provided to all students in need.

Metric	Baseline	Year 1 Outcome	Year 2 Outcome	Year 3 Outcome	Desired Outcome for 2023–24
	hotspots) provided to all students who are in need	hotspots) provided to all students who are in need.	hotspots) provided to all students who are in need.		
			Counselors and social workers providing SEL support to students		
			Support staff connects families to additional community resources		

# **Actions**

Action #	Title	Description	Total Funds	Contributing
1.1	Certificated Staff	Fund certificated staff to provide broad access to courses promoting college and career readiness. (CTE, electives, world languages, PE etc.)	\$253,830.00	Yes
1.2	Classified Support Staff	Fund classified staff to provide a safe and clean environment and increase student support for college and career readiness.	\$103,397.00	Yes
1.3	Staff Professional Development	Fund professional development for school staff focused on college and career ready outcomes for students.	\$20,000.00	Yes
1.4	Instructional Programs, Resources and Supplies	Fund programs and instructional resources to support college and career readiness.	\$56,463.00	Yes

Action #	Title	Description	Total Funds	Contributing
1.5	Activities, Events and Supplies	Fund activities and events focused on broad course offerings and college and career readiness.	\$15,000.00	Yes
1.6	Safe and Clean Facilities	Ensure school campus has resources and supplies need to provide a safe, clean and effective learning environment for students.	\$15,000.00	Yes
1.8				

## Goal Analysis [2022-23]

An analysis of how this goal was carried out in the previous year.

A description of any substantive differences in planned actions and actual implementation of these actions.

- 1.1 Added certificated positions due to overall enrollment growth and adding MS
- 1.2 Added a classified position due to enrollment growth and addition of MS
- 1.3 Additional training for new MS team
- 1.4 Additional supplies needed for new MS program
- 1.5 Used ESSER funds to fund summer school
- 1.6 Used ESSER funds
- 1.7 Facilities in good repair, no significant costs this year
- 1.8 Used up T3 funds, funded new ELD curriculum program

An explanation of material differences between Budgeted Expenditures and Estimated Actual Expenditures and/or Planned Percentages of Improved Services and Estimated Actual Percentages of Improved Services.

- 1.1 Spent 300k more due to staffing increases and program growth
- 1.2 Spent about 40k more due to additional paraeducator positions
- 1.3 Spent 15k more on staff development for MS and new HS staff trainings
- 1.4 Spent 40k more on supplies and furniture for MS and HS growth
- 1.5 Spent 30k less due to using one-time funds (ESSER) for summer school
- 1.6 Used ESSER funds for technology needs
- 1.7 Facilities in good repair, no significant costs this year

1.8 Spent 20k on new ELD program

An explanation of how effective the specific actions were in making progress toward the goal.

Goal 1: SAVA Funded Certificated teachers and classified staff to deliver instructional strategies for target students. This also included funding two Social Workers for SAVA to support in SEL strategies, counseling and resources for students and families. This action was somewhat effective, with the teacher shortage, even though there were teacher positions open to create smaller case loads of students per teacher, SAVA was not able to fill all of these open positions. SAVA staff participated in Staff PD that aligned with SEL/ Trauma Informed practices to increase student/ family engagement. SAVA also engaged in culturally relevant PD and started implementing culturally relevant strategies with students. SAVA sent staff to virtual conferences that focused on (teaching strategies and CRTL) and curriculum development SAVA focused on funding for classroom materials and supplies meant to re-engage students in hands-on, on-campus opportunities after distance learning. This included training aids for CTE courses, math manipulatives, and technology that allowed them to collaborate in meaningful ways through online learning platforms. This action was effective and measured by the increase in number of students attending live, synchronous courses each week. In order to address the learning loss and SEL needs that resulted from the COVID-19 pandemic, SAVA approved funding for summer school for all students, with no wait list or cap. This ensured that students maintained connections and support with their teachers over the summer while allowing them to complete core academic courses. SAVA will be evaluating the effectiveness of this action once summer school session has concluded.

A description of any changes made to the planned goal, metrics, desired outcomes, or actions for the coming year that resulted from reflections on prior practice.

Based on reflections and feedback from LEA staff and educational partners, actions for the 23-24 school year were updated to provide a broader, more inclusive range of educational and enrichment opportunities and supports to enhance the student learning experience and meet desired student outcomes.

A report of the Total Estimated Actual Expenditures for last year's actions may be found in the Annual Update Table. A report of the Estimated Actual Percentages of Improved Services for last year's actions may be found in the Contributing Actions Annual Update Table.

# **Goals and Actions**

#### Goal

Goal #	Description
2	SAVA will increase academic growth, achievement and enrichment opportunities for all students, as well as close achievement gaps with underperforming student groups. (Priorities 4 and 8)

#### An explanation of why the LEA has developed this goal.

Standardized tests result in both ELA and math show significant room for improvement and there are disparities amongst student subgroups scores. A focus on academic achievement with specific academic supports and enrichment opportunities for all students will help raise student proficiency scores and close achievement gaps.

## **Measuring and Reporting Results**

Metric	Baseline	Year 1 Outcome	Year 2 Outcome	Year 3 Outcome	Desired Outcome for 2023–24
Academic Indicator: CAASPP ELA (priority 4A	102.4 points below standard	<ul> <li>All Students:         <ul> <li>43.1 points</li> <li>below</li> <li>standard</li> </ul> </li> <li>Significant Subgroups:         <ul> <li>African</li> <li>American:</li></ul></li></ul>	Data not available yet		All students and all subgroups of students will decrease distance from standard by 10%.

Metric	Baseline	Year 1 Outcome	Year 2 Outcome	Year 3 Outcome	Desired Outcome for 2023–24
	below standard Foster Youth: NA Hispanic: 108.8 points below standard Homeless: NA Socioeconom ically Disadvantag ed: 105.5 below standard Students with Disabilities: 142.6 points below standard	<ul> <li>Foster Youth:         No Data</li> <li>Hispanic:         120.8 points         below         standard</li> <li>Homeless:         No Data</li> <li>Socioeconom         ically         Disadvantag         ed: 51.6         below         standard</li> <li>Students with         Disabilities:         No Data</li> </ul>			
Academic Indicator: CAASPP Math (priority 4A)	<ul> <li>All Students:     185.2 points     below     standard</li> <li>Significant Subgroups:     African     American:     185.7 points     below     standard</li> </ul>	<ul> <li>All Students:     183.7 points     below     standard</li> <li>Significant Subgroups:     African     American:     No Data</li> <li>White: No     Data</li> </ul>	Data not available yet		All students and all subgroups of students will decrease distance from standard by 7%.

Metric	Baseline	Year 1 Outcome	Year 2 Outcome	Year 3 Outcome	Desired Outcome for 2023–24
	<ul> <li>White: 150.1 points below standard</li> <li>English Learners: 211.2 points below standard</li> <li>Foster Youth: NA</li> <li>Hispanic: 200.1 points below standard</li> <li>Homeless: NA</li> <li>Socioeconom ically Disadvantag ed: 189.5 below standard</li> <li>Students with Disabilities: 236.9 points below standard</li> </ul>	<ul> <li>English Learners: No Data</li> <li>Foster Youth: No Data</li> <li>Hispanic: No data</li> <li>Homeless: No Data</li> <li>Socioeconom ically Disadvantag ed: No Data</li> <li>Students with Disabilities: No Data</li> </ul>			
CSU and UC and CTE pathway completion percentage (priority 4B)	CSU and UC pathway completion 0% CTE pathway completion 63.8%	Not reported in 2022	Data not available yet		SAVA will increase CTE completion rate by 10%.

Metric	Baseline	Year 1 Outcome	Year 2 Outcome	Year 3 Outcome	Desired Outcome for 2023–24
English Learner Progress Indicator (priority 4C)	50% of ELL students are making progress towards English Proficiency	43.5%	Data not available yet		55% of students will be making progress towards English Proficiency.
EL Reclassification Rate (priority 4D)	10% EL Reclasification Rate.	0	Data not available yet		SAVA will increase reclasification rate by 5%.
Percentage of pupils who passed and AP exam of 3 or better (priority 4E)	Zero students registered for AP exams in 2020-2021 school year	0 student registered for AP exams in the 2021-22 school year.	Data not available yet		SAVA will increase the opportunity and awareness for students to take and pass the AP exam.
Percentage of pupils who participate in, and demonstrate college preparedness pursuant to, the Early Assessment Program (priority 4F)	ELA: 5.9% Math: No students took assessment	ELA: 1.9% Completed Math: 3.8% Completed	Data not available yet		SAVA will increase the ELA percentage by 5%.
College Career Indicator (8)	Proficient: 10.1% Approaching Proficient: 13.4% Not Proficient: 76.5%	Not reported in 2022	Data not available yet		SAVA will increase College and Career Indicators by 5% for proficient and 6% for Approaching Proficient.
Other student outcomes (8): Retention Data	Setting baseline in 2020-2021 school year.	Data not yet available	Data not available yet		Increase 2% annually or maintain 70% or higher

# **Actions**

Action #	Title	Description	Total Funds	Contributing
2.1	Certificated Staff	Fund certificated staff to support reduced classroom teacher/students ratios and to provide increased academic support services.	\$446,866.00	Yes
2.2	Classified Staff	Fund classified support staff to support academic intervention programs for EL, homeless, foster, SPED and low-income students.		Yes
2.3	Staff Professional Development	Fund professional development for school staff focused on academic achievement and intervention support.	\$14,972.00	Yes
2.4	Instructional Programs, Resources and Supplies	Provide programs and resources to support academic achievement and supplemental support/intervention classes.	\$40,000.00	Yes
2.5	Activities, Events and supplies	Fund school enrichment activities and events focused on academic achievement.	\$10,000.00	Yes
2.6	Special Education	Provide special education services to students identified as being in need of support services.	\$579,693.00	No

# Goal Analysis [2022-23]

An analysis of how this goal was carried out in the previous year.

A description of any substantive differences in planned actions and actual implementation of these actions.

- 2.1 Increase services and support from staff in evening cohorts
- 2.2 used one time funds training and support

An explanation of material differences between Budgeted Expenditures and Estimated Actual Expenditures and/or Planned Percentages of Improved Services and Estimated Actual Percentages of Improved Services.

- 2.1 Increase 13K to provide increase support
- 2.2 19K not spent due to using one time funds

An explanation of how effective the specific actions were in making progress toward the goal.

Goal 2: SAVA's instructional framework focuses on a continual cycle of inquiry and data analysis for all instructional staff to follow. SAVA focused on Math as a target area of growth and by looking at the data and running four week cycles of inquiry, staff were able to share best practices and determine instructional strategies that supported student growth in Math.

SAVA also increased its instructional program to extend to evening cohorts to support students and families that have obligations during the day.

A description of any changes made to the planned goal, metrics, desired outcomes, or actions for the coming year that resulted from reflections on prior practice.

Based on reflections and feedback from LEA staff and educational partners, actions for the 23-24 school year were updated to provide a broader, more inclusive range of educational and enrichment opportunities and supports to enhance the student learning experience and meet desired student outcomes.

A report of the Total Estimated Actual Expenditures for last year's actions may be found in the Annual Update Table. A report of the Estimated Actual Percentages of Improved Services for last year's actions may be found in the Contributing Actions Annual Update Table.

## **Goals and Actions**

## Goal

Goal #	Description
3	Foster a positive culture and climate through providing a safe, healthy and engaging learning environment. (Priorities 3, 5, 6)

#### An explanation of why the LEA has developed this goal.

SAVA serves a high percentage of unduplicated (low-income, foster, English learner) students. Data has shown that these students have a higher probability of dropping out of school. This goal will contribute to increasing student attendance, engagement and retention through providing a wide variety of learning supports and enrichment opportunities.

## **Measuring and Reporting Results**

Metric	Baseline	Year 1 Outcome	Year 2 Outcome	Year 3 Outcome	Desired Outcome for 2023–24
Parent involvement all students (priority 3A)	Parent surveys will show that 75% feel they were given opportunity to have their voices heard and provide input into direction of school programing.	82%	data not available yet		Parent surveys will show that 80% feel they were given opportunity to have their voices heard and provide input into direction of school programing.
Parent involvement EL, Homeless, FY, SED(priority 3B)	Parent survey results will show 70% of parents of EL/Homeless, FY students feel involved and engaged in school culture	80%	Data not available yet		Parent survey results will show 80% of parents of EL/Homeless, FY students feel involved and engaged in school culture

Metric	Baseline	Year 1 Outcome	Year 2 Outcome	Year 3 Outcome	Desired Outcome for 2023–24
Parent involvement students with exceptional needs (priority 3C)	Survey results will show 70% of parents of students with special needs feel involved and engaged in school culture	75%	Data not available yet		Survey results will show 80% of parents of students with special needs feel involved and engaged in school culture
School attendance rates as a percentage (priority 5 A)	94%	91%	Data not availabe yet		Increase attendance rate to 95% or higher
Chronic Absenteism rates as a percentage (priority 5B)	12.3% in 2019, no data for 2020	57.1%	Data not available yet		Reduce Chronic Absenteism Rate to less than 10%
Middle School dropout rates as a percentage(priority 5C)	N/A	N/A	Data not available yet		N/A
High School dropout rates as a percentage(priority 5D)	N/A	N/A	Data not available yet		N/A
High School graduation rates as a percentage (priority 5D)	81.1%	78.1	Data not available yet		Maintain High School Graduate Rate above 65% or higher
Suspension rates as a percentage (priority 6A)	0%	0.2%	Data not available yet		Maintain Suspension rate under 5%
Expulsion rates as a percentage (priority 6B)	0%	0%	Data not available yet		Maintain Expulsion rate under 2%

Metric	Baseline	Year 1 Outcome	Year 2 Outcome	Year 3 Outcome	Desired Outcome for 2023–24
School Safety or other school connectedness activities (priority 6C)	_	85%	84%		Survey results show 90% of stakeholders feeling safe and connected with school culture

# **Actions**

Action #	Title	Description	Total Funds	Contributing
3.1	Certificated Staff	Fund certificated staff to support student health, student/family engagement and retention.	\$146,099.00	Yes
3.2	Classified Staff	Fund classified staff to support student health & safety, student/family engagement and retention.	\$16,229.00	Yes
3.3	Staff Professional Development	Fund professional development opportunities that will develop staff capacity to serve low-income, EL and Foster/Homeless youth who have struggled to attend and engage in school. PD will focus on engagement and social-emotional well-being.	\$12,564.00	Yes
3.4	Instructional Programs, Resources and Supplies	Provide materials and resources to support student engagement, attendance and social emotional well being.	\$179,746.00	Yes
3.5	Activities, Events and Events	Fund school activities and events focused on student engagement and social emotional well being.	\$5,000.00	Yes

Action #	Title	Description	Total Funds	Contributing
3.6	Supports for Homeless and Foster Students	Fund support services to support academic growth, attendance, engagement and retention for foster and homeless students.	\$5,000.00	Yes

## Goal Analysis [2022-23]

An analysis of how this goal was carried out in the previous year.

A description of any substantive differences in planned actions and actual implementation of these actions.

- 3.3 Increased training and conference attendees regarding CCI and pathway expansion
- 3.4 increased growth of CTE pathway offerings and materials/equipment
- 3.5 Increased growth of CTE pathways offerings and partnership opportunities

An explanation of material differences between Budgeted Expenditures and Estimated Actual Expenditures and/or Planned Percentages of Improved Services and Estimated Actual Percentages of Improved Services.

- 3.3 Spent 30k more on staff PD for CCIs and CTE pathway expansion
- 3.4 Spent 100k on equipment/materials for CTE pathway expansion
- 3.5 Spent 7k more due to increased CTE pathway sections and new partnership opportunities

An explanation of how effective the specific actions were in making progress toward the goal.

Goal 3: Staff training and professional development led to an increase in focus on data, student achievement and providing an equity lens for our programs. PD on SEL also increased the engagement from both staff and students and also increased relational capacity building between all stakeholders. Because of this, SAVA had successfully attended SSC, home visits occurred based on families needs, parent workshops were held monthly in the second semester and families attending in person events. Materials were provided to classrooms to increase the level of engagement in classes. SAVA had a record number of students enroll in the Career Technical Education classes offered on campus, the Middle School program implemented the start of project based learning with students and will continue to build out units for hands-on learning. SAVA started its first Ultimate Frisbee team and students created clubs outside of school. As SAVA transitioned back from COVID we had an increase in overall ADA from 2020-2021 to 2021-2022 and from 2022-2023. 2022-23 Students had opportunities to take a field trips to San Francisco to build upon their photography skills and students had the opportunity to join the SAVA Ultimate Frisbee team and travel within sacramento for tournaments, these are a few examples of how students increase engagement in school through field trips. SAVA staff participated in Staff PD that aligned with SEL/ Trauma Informed practices to increase student/ family engagement. SAVA

also engaged in culturally relevant PD and started implementing culturally relevant strategies with students. SAVA sent staff to virtual conferences that focused on (teaching strategies and CRTL) and curriculum development SAVA has over 50 CTE classes and 12 pathways for students to participate in. SAVA funded CTE teachers to deliver hands-on, work based learning skills and high engagement outcomes for all of the SAVA CTE courses. SAVA had a record amount of students enrolled in CTE courses this school year.

A description of any changes made to the planned goal, metrics, desired outcomes, or actions for the coming year that resulted from reflections on prior practice.

Based on reflections and feedback from LEA staff and educational partners, actions for the 23-24 school year were updated to provide a broader, more inclusive range of educational and enrichment opportunities and supports to enhance the student learning experience and meet desired student outcomes.

A report of the Total Estimated Actual Expenditures for last year's actions may be found in the Annual Update Table. A report of the Estimated Actual Percentages of Improved Services for last year's actions may be found in the Contributing Actions Annual Update Table.

# Increased or Improved Services for Foster Youth, English Learners, and Low-Income Students [2023-24]

Projected LCFF Supplemental and/or Concentration Grants	Projected Additional LCFF Concentration Grant (15 percent)
1,061,355	154,156

Required Percentage to Increase or Improve Services for the LCAP Year

Projected Percentage to Increase or Improve Services for the Coming School Year	nprove Services for the LCFF Carryover — Percentage		Total Percentage to Increase or Improve Services for the Coming School Year
24.97%	0.00%	\$0.00	24.97%

The Budgeted Expenditures for Actions identified as Contributing may be found in the Contributing Actions Table.

## **Required Descriptions**

For each action being provided to an entire school, or across the entire school district or county office of education (COE), an explanation of (1) how the needs of foster youth, English learners, and low-income students were considered first, and (2) how these actions are effective in meeting the goals for these students.

The specific actions listed below identify how services will be increased or improved to support the academic success of low income, foster youth and English Language Learners.

Increase and Improve Student Services:

Goal 1: Develop College and Career Ready students, Actions 1-6:

These actions provides funds for professional development and curriculum to support teacher/staff in development to increase knowledge of state standards and academic intervention practices that will support EL, homeless, foster, SPED and low-income students. School staff will be trained in effective teaching strategies, including culturally relevant teaching practices, to ensure quality instruction is delivered to all students. Our most vulnerable students often experience anxiety and depression and have a difficult time maintaining adequate academic progress throughout the school year. These EL, low income and foster students also have high numbers of Adverse Childhood Experiences (ACE's) and need extra support focused on Social Emotional Learning (SEL). This goal will also provide staff with developed knowledge around state standards directly tying this to EL curriculum and other core content areas for direct support for EL, foster and homeless youth.

Studies have also shown that EI, homeless, foster, SPED and low-income students benefit and thrive with hand on learning and specific instruction in 21st Century Skills, therefore these fund are used to hire CTE credential teachers and used to support CTE pathways instructional materials and equipment.

Goal 2: Increase academic growth, achievement and enrichment opportunities for all students, as well as close achievement gaps with underperforming student groups. Actions 1-6:

This goal and these actions provide funds for use of data systems such as Aeries, Illuminate, and iReady to support ongoing assessment, data collection and analysis of academic and SEL needs specific to EL, foster, and low-income students. This data will be used to plan interventions, program changes, and increased services for these populations. The percentage of students receiving counselor support and needing IEP/504 support based on anxiety, depression, and/or emotional disturbance is high at SAVA. SAVA has a high percentage of EL, low income and foster students needing academic and counselor support. These students often experience anxiety and depression and have a difficult time maintaining adequate academic progress throughout the school year. These EL, low income and foster students also have high numbers of Adverse Childhood Experiences (ACE's) and need extra support focused on Social Emotional Learning (SEL). Providing professional learning to school staff through our "coherence" work will help ensure that the systems of support we put in place for these students is effective, efficient and helps to create positive learning outcomes for our most vulnerable student populations.

GOAL 3: Foster a positive culture and climate through providing a safe, healthy and engaging learning environment, Actions 1-6:

SAVA students have high numbers of Adverse Childhood Experiences (ACE's) and need extra support focused on Social Emotional Learning (SEL). SAVA staff will use these data systems to continually evaluate the effectiveness of implementation of academic and SEL supports for special populations. This action provides funds for professional learning, coaching and leadership support to ensure connections of all systems and programs within the SAVA organization to support student learning outcomes. The percentage of students receiving counselor support and needing IEP/ 504 support based on anxiety, depression, and/or emotional disturbance is high at SAVA. SAVA also provides resources for our students facing homelessness.

A description of how services for foster youth, English learners, and low-income students are being increased or improved by the percentage required.

Sacramento Academic and Vocational Academy's estimated Supplemental and Concentration grant funding calculated on the number of unduplicated low income, foster youth, and English learner pupils is \$28,626. In the LCAP, there are services directed towards low income students, foster youth and EL's; however, since SAVA's unduplicated count is so high, many of the services in the plan will affect other

students. SAVA is providing more than 23.26% of increased or improved services above the base program. The specific actions listed below identify how services will be increased or improved to support the academic success of low income, foster youth and English Language Learners.

Goal 1: Develop College and Career Ready students (priority 1, 2, 4, 7).

- A. Teacher salaries: Teacher salaries will be funded to increase small group and one on one support for struggling students. This will include extra support classes being offered and lower teacher-student loads. This will also be used to hire credentialed teachers who have specific core content area expertise and to hire CTE teachers.
- B. Para educators on campus: Para educator salaries will be funded to provide additional academic support and tutoring opportunities to students on campus.
- C. Professional development: Professional development will be provided on key initiatives including CKH, Coherence, CCSS, NGSS, and ELD standards to ensure increased academic performance for all students, with an emphasis on unduplicated students.
- D. Instructional Programs, Resources and Supplies: CTE materials and supplies will be increase to expand offerings and demand.
- E. Student and Family Engagement: Addressing Chronic Absenteeism. Actions will be measured by improvement in the number of students who are chronically absent while being principally directed towards the unduplicated count of 88.2%
- F. Safe and Clean Facilities: Increased cleaning services to make sure that our schools are healthy and welcoming. Increased staff support with safety plans and drills as new safety codes apply to schools. Students who feel welcomed and safe will have higher academic outcomes. With an UPP the funds are principally directed to support English Learners, Low Income and Foster Youth by providing a safe and healthy learning environment for all students. Actions will be measured by a decrease in student absences.
- Goal 2: Increase academic growth, achievement and enrichment opportunities for all students, as well as close achievement gaps with underperforming student groups. (Priorities 4 and 8)
- A. Teachers: Teacher salaries will be funded to increase small group and one on one support for struggling students. This will include extra support classes being offered and lower teacher-student loads.
- B. Para Educators: Para educator salaries will be funded to provide additional academic support and tutoring opportunities to students on campus.

- C. Professional Development: With an increase in UPP the funds are principally directed to support English Learners, Low Income and Foster Youth while serving all students. Actions will be measured by improved assessment scores in both math and ELA.
- D. Instructional Programs: This action provides funds for use of data systems such as Aeries, Illuminate, and iReady to support ongoing assessment, data collection and analysis of academic and SEL needs specific to EL, foster, and low-income students. This data will be used to plan interventions, program changes, and increased services for these student groups.
- E. Events: Increased event for families specifically around parent engagement targeted for underperforming groups.
- D. Special Education: Increase support and intervention curriculum to close the achievement gap.
- Goal 3: Foster a positive culture and climate through providing a safe, healthy and engaging learning environment. (Priorities 3, 5, 6)
- A. Teachers: School counselor will lead parent workshops and improve communication with parents of unduplicated pupils. SAVA will provide staffing to implement home outreach visits for struggling students or students that have already dropped out of school. Counselors and support staff will provide resources to assist students and families get back on track to graduate.
- B. Classified: Fund para educators and clerks who provide small learning environments and one on one tutoring that is welcoming and safe.
- C. Professional Development: PD will be given to all SAVA staff focused on cultural awareness and meeting the academic, social and emotional needs of students, with a specific focus on the unduplicated pupils.
- D. Instructional Programs: Fund increase leadership opportunities for students.
- E. Activities and Events: SAVA will host multiple events throughout the school year to engage students and families. Building relationships with students and families is vital to a strong partnership that will lead to academic success for all students, especially our most vulnerable.
- F. Supports for homeless and foster: SAVA will provide staffing to implement home outreach visits for struggling students or students that have already dropped out of school. Counselors and support staff will provide resources to assist students and families get back on track to graduate.

A description of the plan for how the additional concentration grant add-on funding identified above will be used to increase the number of staff providing direct services to students at schools that have a high concentration (above 55 percent) of foster youth, English learners, and low-income students, as applicable.

Goal 1.1 and 2.1 provide funding for additional certificated staff to specifically provide services to unduplicated students.

Staff-to-student ratios by type of school and concentration of unduplicated students	Schools with a student concentration of 55 percent or less	Schools with a student concentration of greater than 55 percent
Staff-to-student ratio of classified staff providing direct services to students	n/a	1:31
Staff-to-student ratio of certificated staff providing direct services to students	n/a	1:12

## 2023-24 Total Expenditures Table

Totals	LCFF Funds	Other State Funds	Local Funds	Federal Funds	Total Funds	Total Personnel	Total Non- personnel
Totals	\$1,147,425.00	\$579,693.00		\$192,741.00	\$1,919,859.00	\$1,546,114.00	\$373,745.00

Goal	Action #	Action Title	Student Group(s)	LCFF Funds	Other State Funds	Local Funds	Federal Funds	Total Funds
1	1.1	Certificated Staff	English Learners Foster Youth Low Income	\$253,830.00				\$253,830.00
1	1.2	Classified Support Staff	English Learners Foster Youth Low Income	\$103,397.00				\$103,397.00
1	1.3	Staff Professional Development	English Learners Foster Youth Low Income	\$15,000.00			\$5,000.00	\$20,000.00
1	1.4	Instructional Programs, Resources and Supplies	English Learners Foster Youth Low Income	\$50,000.00			\$6,463.00	\$56,463.00
1	1.5	Activities, Events and Supplies	English Learners Foster Youth Low Income	\$15,000.00				\$15,000.00
1	1.6	Safe and Clean Facilities	English Learners Foster Youth Low Income	\$15,000.00				\$15,000.00
2	2.1	Certificated Staff	English Learners Foster Youth Low Income	\$437,898.00			\$8,968.00	\$446,866.00
2	2.2	Classified Staff	English Learners Foster Youth Low Income					
2	2.3	Staff Professional Development	English Learners Foster Youth Low Income	\$14,972.00				\$14,972.00

Cool	0 04:000	A officer Title	Otrodont Onorma	LOSE Sunda	Other Otete Francis	Local Essale	Fadanal Familia	Total Freedo
Goal	Action #	Action Title	Student Group(s)	LCFF Funds	Other State Funds	Local Funds	Federal Funds	Total Funds
2	2.4	Instructional Programs, Resources and Supplies	English Learners Foster Youth Low Income	\$40,000.00				\$40,000.00
2	2.5	Activities, Events and supplies	English Learners Foster Youth Low Income	\$10,000.00				\$10,000.00
2	2.6	Special Education	Students with Disabilities		\$579,693.00			\$579,693.00
3	3.1	Certificated Staff	English Learners Foster Youth Low Income	\$146,099.00				\$146,099.00
3	3.2	Classified Staff	English Learners Foster Youth Low Income	\$16,229.00				\$16,229.00
3	3.3	Staff Professional Development	English Learners Foster Youth Low Income	\$10,000.00			\$2,564.00	\$12,564.00
3	3.4	Instructional Programs, Resources and Supplies	English Learners Foster Youth Low Income	\$10,000.00			\$169,746.00	\$179,746.00
3	3.5	Activities, Events and Events	English Learners Foster Youth Low Income	\$5,000.00				\$5,000.00
3	3.6	Supports for Homeless and Foster Students	Foster Youth	\$5,000.00				\$5,000.00

## 2023-24 Contributing Actions Table

1. Projected LCFF Base Grant	2. Projected LCFF Supplemental and/or Concentration Grants	3. Projected Percentage to Increase or Improve Services for the Coming School Year (2 divided by 1)	LCFF Carryover — Percentage (Percentage from Prior Year)	Total Percentage to Increase or Improve Services for the Coming School Year (3 + Carryover	4. Total Planned Contributing Expenditures (LCFF Funds)	5. Total Planned Percentage of Improved Services (%)	Planned Percentage to Increase or Improve Services for the Coming School Year (4 divided by 1, plus 5)	Totals by Type	Total LCFF Funds
4,249,841	1,061,355	24.97%	0.00%	24.97%	\$1,147,425.00	0.00%	27.00 %	Total:	\$1,147,425.00
								LEA-wide Total:	\$1,147,425.00
								Limited Total:	\$0.00
								Schoolwide Total:	\$0.00

Goal	Action #	Action Title	Contributing to Increased or Improved Services?	Scope	Unduplicated Student Group(s)	Location	Planned Expenditures for Contributing Actions (LCFF Funds)	Planned Percentage of Improved Services (%)
1	1.1	Certificated Staff	Yes	LEA-wide	English Learners Foster Youth Low Income	All Schools	\$253,830.00	
1	1.2	Classified Support Staff	Yes	LEA-wide	English Learners Foster Youth Low Income	All Schools	\$103,397.00	
1	1.3	Staff Professional Development	Yes	LEA-wide	English Learners Foster Youth Low Income	All Schools	\$15,000.00	
1	1.4	Instructional Programs, Resources and Supplies	Yes	LEA-wide	English Learners Foster Youth Low Income	All Schools	\$50,000.00	
1	1.5	Activities, Events and Supplies	Yes	LEA-wide	English Learners Foster Youth Low Income	All Schools	\$15,000.00	
1	1.6	Safe and Clean Facilities	Yes	LEA-wide	English Learners Foster Youth Low Income	All Schools	\$15,000.00	

Goal	Action #	Action Title	Contributing to Increased or Improved Services?	Scope	Unduplicated Student Group(s)	Location	Planned Expenditures for Contributing Actions (LCFF Funds)	Planned Percentage of Improved Services (%)
2	2.1	Certificated Staff	Yes	LEA-wide	English Learners Foster Youth Low Income	All Schools	\$437,898.00	
2	2.2	Classified Staff	Yes	LEA-wide	English Learners Foster Youth Low Income	All Schools		
2	2.3	Staff Professional Development	Yes	LEA-wide	English Learners Foster Youth Low Income	All Schools	\$14,972.00	
2	2.4	Instructional Programs, Resources and Supplies	Yes	LEA-wide	English Learners Foster Youth Low Income	All Schools	\$40,000.00	
2	2.5	Activities, Events and supplies	Yes	LEA-wide	English Learners Foster Youth Low Income	All Schools	\$10,000.00	
3	3.1	Certificated Staff	Yes	LEA-wide	English Learners Foster Youth Low Income	All Schools	\$146,099.00	
3	3.2	Classified Staff	Yes	LEA-wide	English Learners Foster Youth Low Income	All Schools	\$16,229.00	
3	3.3	Staff Professional Development	Yes	LEA-wide	English Learners Foster Youth Low Income	All Schools	\$10,000.00	
3	3.4	Instructional Programs, Resources and Supplies	Yes	LEA-wide	English Learners Foster Youth Low Income	All Schools	\$10,000.00	
3	3.5	Activities, Events and Events	Yes	LEA-wide	English Learners Foster Youth Low Income	All Schools	\$5,000.00	
3	3.6	Supports for Homeless and Foster Students	Yes	LEA-wide	Foster Youth	All Schools	\$5,000.00	

# 2022-23 Annual Update Table

Totals	Last Year's Total Planned Expenditures (Total Funds)	Total Estimated Expenditures (Total Funds)
Totals	\$865,175.00	\$1,406,741.00

Last Year's Goal #	Last Year's Action #	Prior Action/Service Title	Contributed to Increased or Improved Services?	Last Year's Planned Expenditures (Total Funds)	Estimated Actual Expenditures (Input Total Funds)
1	1.1	Fund Certificated Teachers	Yes	\$287,030.00	\$607,526
1	1.2	Fund Classified Support Staff	Yes	\$46,761.00	\$87,644
1	1 1.3 Staff Professional Development		No	\$2,177.00	\$18,652
1	1.4	Classroom Materials and Supplies	Yes	\$28,355.00	\$78,148
1	1.5	Summer School	Yes	\$32,688.00	\$3,532
1	1.6	Instructional Technology	Yes	\$19,128.00	\$214
1	1.7	Facility Health and Safety	No	\$9,744.00	\$892
1	1.8	Curricuum Development	No	\$492.00	\$21,852
2	2.1	Data and Student Information Systems	No	\$5,856.00	\$13,821
2	2.2	Coherence	No	\$19,061.00	\$535

Last Year's Goal #	Last Year's Action #	Prior Action/Service Title	Contributed to Increased or Improved Services?	Last Year's Planned Expenditures (Total Funds)	Estimated Actual Expenditures (Input Total Funds)
3	3.1	Capturing Kids Hearts	Yes	\$59,696.00	\$1,420
3	3.2	Diversity/Equity/Inclusion/Access SEL (Hanover)	Yes	\$4,988.00	\$240
3	3.3	Staff Professional Development	Yes	\$7,311.00	\$39,149
3	3.4	Materials and Supplies	Yes	\$7,214.00	\$106,672
3	3.5	Field Trips	Yes	\$822.00	\$8,027
3	3.6	Provide Academic and SEL Support Services	Yes	\$312,014.00	\$388,402
3	3.7	Host Family/Community Engagement Events	Yes	\$551.00	\$436
3	3.8	CTE Instructors and Mentors	Yes	\$21,287.00	\$29,579

# 2022-23 Contributing Actions Annual Update Table

6. Estimated LCFF Supplemental and/or Concentration Grants (Input Dollar Amount)	4. Total Planned Contributing Expenditures (LCFF Funds)	7. Total Estimated Expenditures for Contributing Actions (LCFF Funds)	Difference Between Planned and Estimated Expenditures for Contributing Actions (Subtract 7 from 4)	5. Total Planned Percentage of Improved Services (%)	8. Total Estimated Percentage of Improved Services (%)	Difference Between Planned and Estimated Percentage of Improved Services (Subtract 5 from 8)
\$806,699	\$688,273.00	\$1,170,639.00	(\$482,366.00)	0.00%	0.00%	0.00%

Last Year's Goal #	Last Year's Action #	Prior Action/Service Title	Contributing to Increased or Improved Services?	Last Year's Planned Expenditures for Contributing Actions (LCFF Funds)	Estimated Actual Expenditures for Contributing Actions (Input LCFF Funds)	Planned Percentage of Improved Services	Estimated Actual Percentage of Improved Services (Input Percentage)
1	1.1	Fund Certificated Teachers	Yes	\$287,030.00	\$607,526		
1	1.2	Fund Classified Support Staff	Yes	\$46,761.00	\$52,974		
1	1.4	Classroom Materials and Supplies	Yes	\$28,355.00	\$23,565		
1	1.5	Summer School	Yes	\$32,688.00	\$293		
1	1.6	Instructional Technology	Yes	\$19,128.00	\$0		
3	3.1	Capturing Kids Hearts	Yes	\$7,032.00	\$0		
3	3.2	Diversity/Equity/Inclusion/Acce ss SEL (Hanover)	Yes	\$4,988.00	\$240		
3	3.3	Staff Professional Development	Yes	\$7,311.00	\$4,620		
3	3.4	Materials and Supplies	Yes	\$7,214.00	\$77,150		
3	3.5	Field Trips	Yes	\$822.00	\$7,027		
3	3.6	Provide Academic and SEL Support Services	Yes	\$225,106.00	\$367,229		
3	3.7	Host Family/Community Engagement Events	Yes	\$551.00	\$436		Danie 40 of 64

Last Year's Goal #	Last Year's Action #	Prior Action/Service Title	Contributing to Increased or Improved Services?	Last Year's Planned Expenditures for Contributing Actions (LCFF Funds)		Planned Percentage of Improved Services	Estimated Actual Percentage of Improved Services (Input Percentage)
3	3.8	CTE Instructors and Mentors	Yes	\$21,287.00	\$29,579		

# 2022-23 LCFF Carryover Table

9. Estimated Actual LCFF Base Grant (Input Dollar Amount)	6. Estimated Actual LCFF Supplemental and/or Concentration Grants	LCFF Carryover — Percentage (Percentage from Prior Year)	10. Total Percentage to Increase or Improve Services for the Current School Year (6 divided by 9 + Carryover %)	7. Total Estimated Actual Expenditures for Contributing Actions (LCFF Funds)	8. Total Estimated Actual Percentage of Improved Services (%)	11. Estimated Actual Percentage of Increased or Improved Services (7 divided by 9, plus 8)	12. LCFF Carryover — Dollar Amount (Subtract 11 from 10 and multiply by 9)	13. LCFF Carryover — Percentage (12 divided by 9)
\$3,962,473	\$806,699	0	20.36%	\$1,170,639.00	0.00%	29.54%	\$0.00	0.00%

## Instructions

Plan Summary

**Engaging Educational Partners** 

**Goals and Actions** 

Increased or Improved Services for Foster Youth, English Learners, and Low-Income Students

For additional questions or technical assistance related to the completion of the Local Control and Accountability Plan (LCAP) template, please contact the local county office of education (COE), or the California Department of Education's (CDE's) Local Agency Systems Support Office, by phone at 916-319-0809 or by email at <a href="mailto:lcff@cde.ca.gov">lcff@cde.ca.gov</a>.

## Introduction and Instructions

The Local Control Funding Formula (LCFF) requires local educational agencies (LEAs) to engage their local educational partners in an annual planning process to evaluate their progress within eight state priority areas encompassing all statutory metrics (COEs have 10 state priorities). LEAs document the results of this planning process in the LCAP using the template adopted by the State Board of Education.

The LCAP development process serves three distinct, but related functions:

- Comprehensive Strategic Planning: The process of developing and annually updating the LCAP supports comprehensive strategic planning (California Education Code [EC] Section 52064[e][1]). Strategic planning that is comprehensive connects budgetary decisions to teaching and learning performance data. LEAs should continually evaluate the hard choices they make about the use of limited resources to meet student and community needs to ensure opportunities and outcomes are improved for all students.
- Meaningful Engagement of Educational Partners: The LCAP development process should result in an LCAP that reflects decisions made through meaningful engagement (EC Section 52064[e][1]). Local educational partners possess valuable perspectives and insights about an LEA's programs and services. Effective strategic planning will incorporate these perspectives and insights in order to identify potential goals and actions to be included in the LCAP.
- Accountability and Compliance: The LCAP serves an important accountability function because aspects of the LCAP template require LEAs to show that they have complied with various requirements specified in the LCFF statutes and regulations, most notably:
  - o Demonstrating that LEAs are increasing or improving services for foster youth, English learners, and low-income students in proportion to the amount of additional funding those students generate under LCFF (*EC* Section 52064[b][4-6]).
  - Establishing goals, supported by actions and related expenditures, that address the statutory priority areas and statutory metrics (EC sections 52064[b][1] and [2]).
  - Annually reviewing and updating the LCAP to reflect progress toward the goals (EC Section 52064[b][7]).

The LCAP template, like each LEA's final adopted LCAP, is a document, not a process. LEAs must use the template to memorialize the outcome of their LCAP development process, which should: (a) reflect comprehensive strategic planning (b) through meaningful engagement with educational partners that (c) meets legal requirements, as reflected in the final adopted LCAP. The sections included within the LCAP template do not and cannot reflect the full development process, just as the LCAP template itself is not intended as a tool for engaging educational partners.

If a county superintendent of schools has jurisdiction over a single school district, the county board of education and the governing board of the school district may adopt and file for review and approval a single LCAP consistent with the requirements in *EC* sections 52060, 52062, 52066, 52068, and 52070. The LCAP must clearly articulate to which entity's budget (school district or county superintendent of schools) all budgeted and actual expenditures are aligned.

The revised LCAP template for the 2021–22, 2022–23, and 2023–24 school years reflects statutory changes made through Assembly Bill 1840 (Committee on Budget), Chapter 243, Statutes of 2018. These statutory changes enhance transparency regarding expenditures on actions included in the LCAP, including actions that contribute to meeting the requirement to increase or improve services for foster youth, English learners, and low-income students, and to streamline the information presented within the LCAP to make adopted LCAPs more accessible for educational partners and the public.

At its most basic, the adopted LCAP should attempt to distill not just what the LEA is doing for students in transitional kindergarten through grade twelve (TK–12), but also allow educational partners to understand why, and whether those strategies are leading to improved opportunities and outcomes for students. LEAs are strongly encouraged to use language and a level of detail in their adopted LCAPs intended to be meaningful and accessible for the LEA's diverse educational partners and the broader public.

In developing and finalizing the LCAP for adoption, LEAs are encouraged to keep the following overarching frame at the forefront of the strategic planning and educational partner engagement functions:

Given present performance across the state priorities and on indicators in the California School Dashboard (Dashboard), how is the LEA using its budgetary resources to respond to TK–12 student and community needs, and address any performance gaps, including by meeting its obligation to increase or improve services for foster youth, English learners, and low-income students?

LEAs are encouraged to focus on a set of metrics and actions that the LEA believes, based on input gathered from educational partners, research, and experience, will have the biggest impact on behalf of its TK–12 students.

These instructions address the requirements for each section of the LCAP, but may include information about effective practices when developing the LCAP and completing the LCAP itself. Additionally, information is included at the beginning of each section emphasizing the purpose that each section serves.

# Plan Summary Purpose

A well-developed Plan Summary section provides a meaningful context for the LCAP. This section provides information about an LEA's community as well as relevant information about student needs and performance. In order to provide a meaningful context for the rest of the LCAP, the content of this section should be clearly and meaningfully related to the content included in the subsequent sections of the LCAP.

# Requirements and Instructions

**General Information** – Briefly describe the LEA, its schools, and its students in grades TK–12, as applicable to the LEA. For example, information about an LEA in terms of geography, enrollment, or employment, the number and size of specific schools, recent community challenges, and other such information as an LEA wishes to include can enable a reader to more fully understand an LEA's LCAP.

**Reflections:** Successes – Based on a review of performance on the state indicators and local performance indicators included in the Dashboard, progress toward LCAP goals, local self-assessment tools, input from educational partners, and any other information, what progress is the LEA most proud of and how does the LEA plan to maintain or build upon that success? This may include identifying specific examples of how past increases or improvements in services for foster youth, English learners, and low-income students have led to improved performance for these students.

Reflections: Identified Need – Referring to the Dashboard, identify: (a) any state indicator for which overall performance was in the "Red" or "Orange" performance category or any local indicator where the LEA received a "Not Met" or "Not Met for Two or More Years" rating AND (b) any state indicator for which performance for any student group was two or more performance levels below the "all student" performance. What steps is the LEA planning to take to address these areas of low performance and performance gaps? An LEA that is required to include a goal to address one or more consistently low-performing student groups or low-performing schools must identify that it is required to include this goal and must also identify the applicable student group(s) and/or school(s). Other needs may be identified using locally collected data including data collected to inform the self-reflection tools and reporting local indicators on the Dashboard.

**LCAP Highlights** – Identify and briefly summarize the key features of this year's LCAP.

**Comprehensive Support and Improvement** – An LEA with a school or schools identified for comprehensive support and improvement (CSI) under the Every Student Succeeds Act must respond to the following prompts:

- Schools Identified: Identify the schools within the LEA that have been identified for CSI.
- Support for Identified Schools: Describe how the LEA has or will support the identified schools in developing CSI plans that included a school-level needs assessment, evidence-based interventions, and the identification of any resource inequities to be addressed through the implementation of the CSI plan.
- **Monitoring and Evaluating Effectiveness**: Describe how the LEA will monitor and evaluate the implementation and effectiveness of the CSI plan to support student and school improvement.

# **Engaging Educational Partners**

# **Purpose**

Significant and purposeful engagement of parents, students, educators, and other educational partners, including those representing the student groups identified by LCFF, is critical to the development of the LCAP and the budget process. Consistent with statute, such engagement should support comprehensive strategic planning, accountability, and improvement across the state priorities and locally identified priorities (*EC* Section 52064[e][1]). Engagement of educational partners is an ongoing, annual process.

This section is designed to reflect how the engagement of educational partners influenced the decisions reflected in the adopted LCAP. The goal is to allow educational partners that participated in the LCAP development process and the broader public understand how the LEA engaged educational partners and the impact of that engagement. LEAs are encouraged to keep this goal in the forefront when completing this section.

Statute and regulations specify the educational partners that school districts and COEs must consult when developing the LCAP: teachers, principals, administrators, other school personnel, local bargaining units of the LEA, parents, and students. Before adopting the LCAP, school districts and COEs must share it with the Parent Advisory Committee and, if applicable, to its English Learner Parent Advisory Committee. The superintendent is required by statute to respond in writing to the comments received from these committees. School districts and COEs must also consult with the special education local plan area administrator(s) when developing the LCAP.

Statute requires charter schools to consult with teachers, principals, administrators, other school personnel, parents, and students in developing the LCAP. The LCAP should also be shared with, and LEAs should request input from, schoolsite-level advisory groups, as applicable (e.g., schoolsite councils, English Learner Advisory Councils, student advisory groups, etc.), to facilitate alignment between schoolsite and district-level goals and actions.

Information and resources that support effective engagement, define student consultation, and provide the requirements for advisory group composition, can be found under Resources on the following web page of the CDE's website: <a href="https://www.cde.ca.gov/re/lc/">https://www.cde.ca.gov/re/lc/</a>.

# **Requirements and Instructions**

Below is an excerpt from the 2018–19 *Guide for Annual Audits of K–12 Local Education Agencies and State Compliance Reporting*, which is provided to highlight the legal requirements for engagement of educational partners in the LCAP development process:

## **Local Control and Accountability Plan:**

For county offices of education and school districts only, verify the LEA:

- a) Presented the local control and accountability plan to the parent advisory committee in accordance with Education Code section 52062(a)(1) or 52068(a)(1), as appropriate.
- b) If applicable, presented the local control and accountability plan to the English learner parent advisory committee, in accordance with Education Code section 52062(a)(2) or 52068(a)(2), as appropriate.

- c) Notified members of the public of the opportunity to submit comments regarding specific actions and expenditures proposed to be included in the local control and accountability plan in accordance with Education Code section 52062(a)(3) or 52068(a)(3), as appropriate.
- d) Held at least one public hearing in accordance with Education Code section 52062(b)(1) or 52068(b)(1), as appropriate.
- e) Adopted the local control and accountability plan in a public meeting in accordance with Education Code section 52062(b)(2) or 52068(b)(2), as appropriate.

**Prompt 1**: "A summary of the process used to engage educational partners and how this engagement was considered before finalizing the LCAP."

Describe the engagement process used by the LEA to involve educational partners in the development of the LCAP, including, at a minimum, describing how the LEA met its obligation to consult with all statutorily required educational partners as applicable to the type of LEA. A sufficient response to this prompt must include general information about the timeline of the process and meetings or other engagement strategies with educational partners. A response may also include information about an LEA's philosophical approach to engaging its educational partners.

Prompt 2: "A summary of the feedback provided by specific educational partners."

Describe and summarize the feedback provided by specific educational partners. A sufficient response to this prompt will indicate ideas, trends, or inputs that emerged from an analysis of the feedback received from educational partners.

Prompt 3: "A description of the aspects of the LCAP that were influenced by specific input from educational partners."

A sufficient response to this prompt will provide educational partners and the public with clear, specific information about how the engagement process influenced the development of the LCAP. The response must describe aspects of the LCAP that were influenced by or developed in response to the educational partner feedback described in response to Prompt 2. This may include a description of how the LEA prioritized requests of educational partners within the context of the budgetary resources available or otherwise prioritized areas of focus within the LCAP. For the purposes of this prompt, "aspects" of an LCAP that may have been influenced by educational partner input can include, but are not necessarily limited to:

- Inclusion of a goal or decision to pursue a Focus Goal (as described below)
- Inclusion of metrics other than the statutorily required metrics
- Determination of the desired outcome on one or more metrics
- Inclusion of performance by one or more student groups in the Measuring and Reporting Results subsection
- Inclusion of action(s) or a group of actions
- Elimination of action(s) or group of actions
- Changes to the level of proposed expenditures for one or more actions

- Inclusion of action(s) as contributing to increased or improved services for unduplicated services
- Determination of effectiveness of the specific actions to achieve the goal
- Determination of material differences in expenditures
- Determination of changes made to a goal for the ensuing LCAP year based on the annual update process
- Determination of challenges or successes in the implementation of actions

# **Goals and Actions**

# **Purpose**

Well-developed goals will clearly communicate to educational partners what the LEA plans to accomplish, what the LEA plans to do in order to accomplish the goal, and how the LEA will know when it has accomplished the goal. A goal statement, associated metrics and expected outcomes, and the actions included in the goal should be in alignment. The explanation for why the LEA included a goal is an opportunity for LEAs to clearly communicate to educational partners and the public why, among the various strengths and areas for improvement highlighted by performance data and strategies and actions that could be pursued, the LEA decided to pursue this goal, and the related metrics, expected outcomes, actions, and expenditures.

A well-developed goal can be focused on the performance relative to a metric or metrics for all students, a specific student group(s), narrowing performance gaps, or implementing programs or strategies expected to impact outcomes. LEAs should assess the performance of their student groups when developing goals and the related actions to achieve such goals.

# **Requirements and Instructions**

LEAs should prioritize the goals, specific actions, and related expenditures included within the LCAP within one or more state priorities. LEAs should consider performance on the state and local indicators, including their locally collected and reported data for the local indicators that are included in the Dashboard in determining whether and how to prioritize its goals within the LCAP.

In order to support prioritization of goals, the LCAP template provides LEAs with the option of developing three different kinds of goals:

- Focus Goal: A Focus Goal is relatively more concentrated in scope and may focus on a fewer number of metrics to measure improvement. A Focus
  Goal statement will be time bound and make clear how the goal is to be measured.
- Broad Goal: A Broad Goal is relatively less concentrated in its scope and may focus on improving performance across a wide range of metrics.
- Maintenance of Progress Goal: A Maintenance of Progress Goal includes actions that may be ongoing without significant changes and allows an LEA to track performance on any metrics not addressed in the other goals of the LCAP.

At a minimum, the LCAP must address all LCFF priorities and associated metrics.

## Focus Goal(s)

**Goal Description:** The description provided for a Focus Goal must be specific, measurable, and time bound. An LEA develops a Focus Goal to address areas of need that may require or benefit from a more specific and data intensive approach. The Focus Goal can explicitly reference the metric(s) by which achievement of the goal will be measured and the time frame according to which the LEA expects to achieve the goal.

**Explanation of why the LEA has developed this goal:** Explain why the LEA has chosen to prioritize this goal. An explanation must be based on Dashboard data or other locally collected data. LEAs must describe how the LEA identified this goal for focused attention, including relevant consultation with educational partners. LEAs are encouraged to promote transparency and understanding around the decision to pursue a focus goal.

#### **Broad Goal**

**Goal Description:** Describe what the LEA plans to achieve through the actions included in the goal. The description of a broad goal will be clearly aligned with the expected measurable outcomes included for the goal. The goal description organizes the actions and expected outcomes in a cohesive and consistent manner. A goal description is specific enough to be measurable in either quantitative or qualitative terms. A broad goal is not as specific as a focus goal. While it is specific enough to be measurable, there are many different metrics for measuring progress toward the goal.

**Explanation of why the LEA has developed this goal:** Explain why the LEA developed this goal and how the actions and metrics grouped together will help achieve the goal.

## **Maintenance of Progress Goal**

**Goal Description:** Describe how the LEA intends to maintain the progress made in the LCFF State Priorities not addressed by the other goals in the LCAP. Use this type of goal to address the state priorities and applicable metrics not addressed within the other goals in the LCAP. The state priorities and metrics to be addressed in this section are those for which the LEA, in consultation with educational partners, has determined to maintain actions and monitor progress while focusing implementation efforts on the actions covered by other goals in the LCAP.

Explanation of why the LEA has developed this goal: Explain how the actions will sustain the progress exemplified by the related metrics.

## **Required Goals**

In general, LEAs have flexibility in determining what goals to include in the LCAP and what those goals will address; however, beginning with the development of the 2022–23 LCAP, LEAs that meet certain criteria are required to include a specific goal in their LCAP.

Consistently low-performing student group(s) criteria: An LEA is eligible for Differentiated Assistance for three or more consecutive years based on the performance of the same student group or groups in the Dashboard. A list of the LEAs required to include a goal in the LCAP based on student group performance, and the student group(s) that lead to identification, may be found on the CDE's Local Control Funding Formula web page at <a href="https://www.cde.ca.gov/fg/aa/lc/">https://www.cde.ca.gov/fg/aa/lc/</a>.

• Consistently low-performing student group(s) goal requirement: An LEA meeting the consistently low-performing student group(s) criteria must include a goal in its LCAP focused on improving the performance of the student group or groups that led to the LEA's eligibility for Differentiated 2023-24 Local Control and Accountability Plan for Sacramento Academic & Vocational Academy - EGUSD Page 49 of 64

Assistance. This goal must include metrics, outcomes, actions, and expenditures specific to addressing the needs of, and improving outcomes for, this student group or groups. An LEA required to address multiple student groups is not required to have a goal to address each student group; however, each student group must be specifically addressed in the goal. This requirement may not be met by combining this required goal with another goal.

- **Goal Description:** Describe the outcomes the LEA plans to achieve to address the needs of, and improve outcomes for, the student group or groups that led to the LEA's eligibility for Differentiated Assistance.
- Explanation of why the LEA has developed this goal: Explain why the LEA is required to develop this goal, including identifying the student group(s) that lead to the LEA being required to develop this goal, how the actions and associated metrics included in this goal differ from previous efforts to improve outcomes for the student group(s), and why the LEA believes the actions, metrics, and expenditures included in this goal will help achieve the outcomes identified in the goal description.

Low-performing school(s) criteria: The following criteria only applies to a school district or COE with two or more schools; it does not apply to a single-school district. A school district or COE has one or more schools that, for two consecutive years, received the two lowest performance levels on all but one of the state indicators for which the school(s) receive performance levels in the Dashboard and the performance of the "All Students" student group for the LEA is at least one performance level higher in all of those indicators. A list of the LEAs required to include a goal in the LCAP based on school performance, and the school(s) that lead to identification, may be found on the CDE's Local Control Funding Formula web page at <a href="https://www.cde.ca.gov/fg/aa/lc/">https://www.cde.ca.gov/fg/aa/lc/</a>.

- Low-performing school(s) goal requirement: A school district or COE meeting the low-performing school(s) criteria must include a goal in its LCAP focusing on addressing the disparities in performance between the school(s) and the LEA as a whole. This goal must include metrics, outcomes, actions, and expenditures specific to addressing the needs of, and improving outcomes for, the students enrolled at the low-performing school or schools. An LEA required to address multiple schools is not required to have a goal to address each school; however, each school must be specifically addressed in the goal. This requirement may not be met by combining this goal with another goal.
- **Goal Description:** Describe what outcomes the LEA plans to achieve to address the disparities in performance between the students enrolled at the low-performing school(s) and the students enrolled at the LEA as a whole.
- Explanation of why the LEA has developed this goal: Explain why the LEA is required to develop this goal, including identifying the schools(s) that lead to the LEA being required to develop this goal; how the actions and associated metrics included in this goal differ from previous efforts to improve outcomes for the school(s); and why the LEA believes the actions, metrics, and expenditures included in this goal will help achieve the outcomes for students enrolled at the low-performing school or schools identified in the goal description.

## Measuring and Reporting Results:

For each LCAP year, identify the metric(s) that the LEA will use to track progress toward the expected outcomes. LEAs are encouraged to identify metrics for specific student groups, as appropriate, including expected outcomes that would reflect narrowing of any existing performance gaps.

Include in the baseline column the most recent data associated with this metric available at the time of adoption of the LCAP for the first year of the three-year plan. LEAs may use data as reported on the 2019 Dashboard for the baseline of a metric only if that data represents the most recent available (e.g., high school graduation rate).

Using the most recent data available may involve reviewing data the LEA is preparing for submission to the California Longitudinal Pupil Achievement Data System (CALPADS) or data that the LEA has recently submitted to CALPADS. Because final 2020–21 outcomes on some metrics may not be computable at the time the 2021–24 LCAP is adopted (e.g., graduation rate, suspension rate), the most recent data available may include a point in time calculation taken each year on the same date for comparability purposes.

The baseline data shall remain unchanged throughout the three-year LCAP.

## Complete the table as follows:

- Metric: Indicate how progress is being measured using a metric.
- Baseline: Enter the baseline when completing the LCAP for 2021–22. As described above, the baseline is the most recent data
  associated with a metric. Indicate the school year to which the data applies, consistent with the instructions above.
- **Year 1 Outcome**: When completing the LCAP for 2022–23, enter the most recent data available. Indicate the school year to which the data applies, consistent with the instructions above.
- Year 2 Outcome: When completing the LCAP for 2023–24, enter the most recent data available. Indicate the school year to which the data applies, consistent with the instructions above.
- Year 3 Outcome: When completing the LCAP for 2024–25, enter the most recent data available. Indicate the school year to which the
  data applies, consistent with the instructions above. The 2024–25 LCAP will be the first year in the next three-year cycle. Completing
  this column will be part of the Annual Update for that year.
- **Desired Outcome for 2023–24**: When completing the first year of the LCAP, enter the desired outcome for the relevant metric the LEA expects to achieve by the end of the 2023–24 LCAP year.

Timeline for completing the "Measuring and Reporting Results" part of the Goal.

Metric	Baseline	Year 1 Outcome	Year 2 Outcome	Year 3 Outcome	Desired Outcome for Year 3 (2023–24)
Enter information in this box when completing the LCAP for <b>2021–22</b> .	Enter information in this box when completing the LCAP for <b>2021–22</b> .	Enter information in this box when completing the LCAP for 2022–23. Leave blank until then.	Enter information in this box when completing the LCAP for <b>2023–24</b> . Leave blank until then.	Enter information in this box when completing the LCAP for <b>2024–25</b> . Leave blank until then.	Enter information in this box when completing the LCAP for <b>2021–22</b> or when adding a new metric.

The metrics may be quantitative or qualitative; but at minimum, an LEA's LCAP must include goals that are measured using all of the applicable metrics for the related state priorities, in each LCAP year as applicable to the type of LEA. To the extent a state priority does not specify one or more metrics (e.g., implementation of state academic content and performance standards), the LEA must identify a metric to use within the LCAP. For these state priorities, LEAs are encouraged to use metrics based on or reported through the relevant self-reflection tool for local indicators within the Dashboard.

**Actions**: Enter the action number. Provide a short title for the action. This title will also appear in the action tables. Provide a description of the action. Enter the total amount of expenditures associated with this action. Budgeted expenditures from specific fund sources will be provided in the summary tables. Indicate whether the action contributes to meeting the increase or improved services requirement as described in the Increased or Improved Services section using a "Y" for Yes or an "N" for No. (**Note:** for each such action offered on an LEA-wide or schoolwide basis, the LEA will need to provide additional information in the Increased or Improved Summary Section to address the requirements in *California Code of Regulations*, Title 5 [5 *CCR*] Section 15496(b) in the Increased or Improved Services Section of the LCAP).

**Actions for English Learners:** School districts, COEs, and charter schools that have a numerically significant English learner student subgroup must include specific actions in the LCAP related to, at a minimum, the language acquisition programs, as defined in *EC* Section 306, provided to students and professional development activities specific to English learners.

**Actions for Foster Youth**: School districts, COEs, and charter schools that have a numerically significant Foster Youth student subgroup are encouraged to include specific actions in the LCAP designed to meet needs specific to Foster Youth students.

## **Goal Analysis:**

Enter the LCAP Year.

Using actual annual measurable outcome data, including data from the Dashboard, analyze whether the planned actions were effective in achieving the goal. Respond to the prompts as instructed.

- Describe the overall implementation of the actions to achieve the articulated goal. Include a discussion of relevant challenges and successes experienced with the implementation process. This must include any instance where the LEA did not implement a planned action or implemented a planned action in a manner that differs substantively from how it was described in the adopted LCAP.
- Explain material differences between Budgeted Expenditures and Estimated Actual Expenditures and between the Planned
  Percentages of Improved Services and Estimated Actual Percentages of Improved Services, as applicable. Minor variances in
  expenditures or percentages do not need to be addressed, and a dollar-for-dollar accounting is not required.
- Describe the effectiveness of the specific actions to achieve the articulated goal as measured by the LEA. In some cases, not all actions in a goal will be intended to improve performance on all of the metrics associated with the goal. When responding to this prompt, LEAs may assess the effectiveness of a single action or group of actions within the goal in the context of performance on a single metric or group of specific metrics within the goal that are applicable to the action(s). Grouping actions with metrics will allow for more robust analysis of whether the strategy the LEA is using to impact a specified set of metrics is working and increase transparency for educational partners. LEAs are encouraged to use such an approach when goals include multiple actions and metrics that are not closely associated.
- Describe any changes made to this goal, expected outcomes, metrics, or actions to achieve this goal as a result of this analysis and analysis of the data provided in the Dashboard or other local data, as applicable.

# Increased or Improved Services for Foster Youth, English Learners, and Low-Income Students

## **Purpose**

A well-written Increased or Improved Services section provides educational partners with a comprehensive description, within a single dedicated section, of how an LEA plans to increase or improve services for its unduplicated students in grades TK–12 as compared to all students in grades TK–12, as applicable, and how LEA-wide or schoolwide actions identified for this purpose meet regulatory requirements. Descriptions provided should include sufficient detail yet be sufficiently succinct to promote a broader understanding of educational partners to facilitate their ability to provide input. An LEA's description in this section must align with the actions included in the Goals and Actions section as contributing.

# **Requirements and Instructions**

**Projected LCFF Supplemental and/or Concentration Grants**: Specify the amount of LCFF supplemental and concentration grant funds the LEA estimates it will receive in the coming year based on the number and concentration of low income, foster youth, and English learner students.

**Projected Additional LCFF Concentration Grant (15 percent):** Specify the amount of additional LCFF concentration grant add-on funding, as described in *EC* Section 42238.02, that the LEA estimates it will receive in the coming year.

**Projected Percentage to Increase or Improve Services for the Coming School Year:** Specify the estimated percentage by which services for unduplicated pupils must be increased or improved as compared to the services provided to all students in the LCAP year as calculated pursuant to 5 CCR Section 15496(a)(7).

**LCFF Carryover** — **Percentage:** Specify the LCFF Carryover — Percentage identified in the LCFF Carryover Table. If a carryover percentage is not identified in the LCFF Carryover Table, specify a percentage of zero (0.00%).

**LCFF Carryover** — **Dollar:** Specify the LCFF Carryover — Dollar amount identified in the LCFF Carryover Table. If a carryover amount is not identified in the LCFF Carryover Table, specify an amount of zero (\$0).

**Total Percentage to Increase or Improve Services for the Coming School Year:** Add the Projected Percentage to Increase or Improve Services for the Coming School Year and the Proportional LCFF Required Carryover Percentage and specify the percentage. This is the LEAs percentage by which services for unduplicated pupils must be increased or improved as compared to the services provided to all students in the LCAP year, as calculated pursuant to 5 *CCR* Section 15496(a)(7).

## Required Descriptions:

For each action being provided to an entire school, or across the entire school district or COE, an explanation of (1) how the needs of foster youth, English learners, and low-income students were considered first, and (2) how these actions are effective in meeting the goals for these students.

For each action included in the Goals and Actions section as contributing to the increased or improved services requirement for unduplicated pupils and provided on an LEA-wide or schoolwide basis, the LEA must include an explanation consistent with 5 *CCR* Section 15496(b). For any such actions continued into the 2021–24 LCAP from the 2017–2020 LCAP, the LEA must determine whether or not the action was effective as expected, and this determination must reflect evidence of outcome data or actual implementation to date.

**Principally Directed and Effective:** An LEA demonstrates how an action is principally directed towards and effective in meeting the LEA's goals for unduplicated students when the LEA explains how:

- It considers the needs, conditions, or circumstances of its unduplicated pupils;
- The action, or aspect(s) of the action (including, for example, its design, content, methods, or location), is based on these
  considerations; and
- The action is intended to help achieve an expected measurable outcome of the associated goal.

As such, the response provided in this section may rely on a needs assessment of unduplicated students.

Conclusory statements that a service will help achieve an expected outcome for the goal, without an explicit connection or further explanation as to how, are not sufficient. Further, simply stating that an LEA has a high enrollment percentage of a specific student group or groups does not meet the increase or improve services standard because enrolling students is not the same as serving students.

For example, if an LEA determines that low-income students have a significantly lower attendance rate than the attendance rate for all students, it might justify LEA-wide or schoolwide actions to address this area of need in the following way:

After assessing the needs, conditions, and circumstances of our low-income students, we learned that the attendance rate of our low-income students is 7 percent lower than the attendance rate for all students. (Needs, Conditions, Circumstances [Principally Directed])

In order to address this condition of our low-income students, we will develop and implement a new attendance program that is designed to address some of the major causes of absenteeism, including lack of reliable transportation and food, as well as a school climate that does not emphasize the importance of attendance. Goal N, Actions X, Y, and Z provide additional transportation and nutritional resources as well as a districtwide educational campaign on the benefits of high attendance rates. (Contributing Action[s])

These actions are being provided on an LEA-wide basis and we expect/hope that all students with less than a 100 percent attendance rate will benefit. However, because of the significantly lower attendance rate of low-income students, and because the actions meet needs most associated with the chronic stresses and experiences of a socio-economically disadvantaged status, we expect that the attendance rate for our low-income students will increase significantly more than the average attendance rate of all other students. (Measurable Outcomes [Effective In])

**COEs and Charter Schools**: Describe how actions included as contributing to meeting the increased or improved services requirement on an LEA-wide basis are principally directed to and effective in meeting its goals for unduplicated pupils in the state and any local priorities as described above. In the case of COEs and charter schools, schoolwide and LEA-wide are considered to be synonymous.

## For School Districts Only:

#### Actions Provided on an LEA-Wide Basis:

**Unduplicated Percentage > 55 percent:** For school districts with an unduplicated pupil percentage of 55 percent or more, describe how these actions are principally directed to and effective in meeting its goals for unduplicated pupils in the state and any local priorities as described above.

**Unduplicated Percentage < 55 percent:** For school districts with an unduplicated pupil percentage of less than 55 percent, describe how these actions are principally directed to and effective in meeting its goals for unduplicated pupils in the state and any local priorities. Also describe how the actions **are the most effective use of the funds** to meet these goals for its unduplicated pupils. Provide the basis for this determination, including any alternatives considered, supporting research, experience, or educational theory.

### **Actions Provided on a Schoolwide Basis:**

School Districts must identify in the description those actions being funded and provided on a schoolwide basis, and include the required description supporting the use of the funds on a schoolwide basis.

For schools with 40 percent or more enrollment of unduplicated pupils: Describe how these actions are principally directed to and effective in meeting its goals for its unduplicated pupils in the state and any local priorities.

For school districts expending funds on a schoolwide basis at a school with less than 40 percent enrollment of unduplicated pupils: Describe how these actions are principally directed to and how the actions are the most effective use of the funds to meet its goals for foster youth, English learners, and low-income students in the state and any local priorities.

A description of how services for foster youth, English learners, and low-income students are being increased or improved by the percentage required.

Consistent with the requirements of 5 *CCR* Section 15496, describe how services provided for unduplicated pupils are increased or improved by at least the percentage calculated as compared to the services provided for all students in the LCAP year. To improve services means to grow services in quality and to increase services means to grow services in quantity. Services are increased or improved by those actions in the LCAP that are included in the Goals and Actions section as contributing to the increased or improved services requirement, whether they are provided on an LEA-wide or schoolwide basis or provided on a limited basis to unduplicated students. A limited action is an action that only serves foster youth, English learners, and/or low-income students. This description must address how these action(s) are expected to result in the required proportional increase or improvement in services for unduplicated pupils as compared to the services the LEA provides to all students for the relevant LCAP year.

For any action contributing to meeting the increased or improved services requirement that is associated with a Planned Percentage of Improved Services in the Contributing Summary Table rather than an expenditure of LCFF funds, describe the methodology that was used to determine the contribution of the action towards the proportional percentage. See the instructions for determining the Planned Percentage of Improved Services for information on calculating the Percentage of Improved Services.

A description of the plan for how the additional concentration grant add-on funding identified above will be used to increase the number of staff providing direct services to students at schools that have a high concentration (above 55 percent) of foster youth, English learners, and low-income students, as applicable.

An LEA that receives the additional concentration grant add-on described in *EC* Section 42238.02 is required to demonstrate how it is using these funds to increase the number of staff who provide direct services to students at schools with an enrollment of unduplicated students that is greater than 55 percent as compared to the number of staff who provide direct services to students at schools with an enrollment of unduplicated students that is equal to or less than 55 percent. The staff who provide direct services to students must be certificated staff and/or classified staff employed by the LEA; classified staff includes custodial staff.

Provide the following descriptions, as applicable to the LEA:

An LEA that does not receive a concentration grant or the concentration grant add-on must indicate that a response to this prompt is not applicable.

Identify the goal and action numbers of the actions in the LCAP that the LEA is implementing to meet the requirement to increase the number of staff who provide direct services to students at schools with an enrollment of unduplicated students that is greater than 55 percent.

An LEA that does not have comparison schools from which to describe how it is using the concentration grant add-on funds, such as an LEA that only has schools with an enrollment of unduplicated students that is greater than 55 percent, must describe how it is using the funds to increase the number of credentialed staff, classified staff, or both, including custodial staff, who provide direct services to students at selected schools and the criteria used to determine which schools require additional staffing support.

In the event that an additional concentration grant add-on is not sufficient to increase staff providing direct services to students at a school with an enrollment of unduplicated students that is greater than 55 percent, the LEA must describe how it is using the funds to retain staff providing direct services to students at a school with an enrollment of unduplicated students that is greater than 55 percent.

## Complete the table as follows:

- Provide the staff-to-student ratio of classified staff providing direct services to students with a concentration of unduplicated students that is 55 percent or less and the staff-to-student ratio of classified staff providing direct services to students at schools with a concentration of unduplicated students that is greater than 55 percent, as applicable to the LEA. The LEA may group its schools by grade span (Elementary, Middle/Junior High, and High Schools), as applicable to the LEA. The staff-to-student ratio must be based on the number of full time equivalent (FTE) staff and the number of enrolled students as counted on the first Wednesday in October of each year.
- Provide the staff-to-student ratio of certificated staff providing direct services to students at schools with a concentration of unduplicated students that is 55 percent or less and the staff-to-student ratio of certificated staff providing direct services to students at schools with a concentration of unduplicated students that is greater than 55 percent, as applicable to the LEA. The LEA may group its schools by grade span (Elementary, Middle/Junior High, and High Schools), as applicable to the LEA. The staff-to-student ratio must be based on the number of FTE staff and the number of enrolled students as counted on the first Wednesday in October of each year.

# **Action Tables**

Complete the Data Entry Table for each action in the LCAP. The information entered into this table will automatically populate the other Action Tables. Information is only entered into the Data Entry Table, the Annual Update Table, the Contributing Actions Annual Update Table, and the LCFF Carryover Table. With the exception of the Data Entry Table, the word "input" has been added to column headers to aid in identifying the column(s) where information will be entered. Information is not entered on the remaining Action tables.

The following tables are required to be included as part of the LCAP adopted by the local governing board or governing body:

• Table 1: Total Planned Expenditures Table (for the coming LCAP Year)

- Table 2: Contributing Actions Table (for the coming LCAP Year)
- Table 3: Annual Update Table (for the current LCAP Year)
- Table 4: Contributing Actions Annual Update Table (for the current LCAP Year)
- Table 5: LCFF Carryover Table (for the current LCAP Year)

Note: The coming LCAP Year is the year that is being planned for, while the current LCAP year is the current year of implementation. For example, when developing the 2022–23 LCAP, 2022–23 will be the coming LCAP Year and 2021–22 will be the current LCAP Year.

# **Data Entry Table**

The Data Entry Table may be included in the LCAP as adopted by the local governing board or governing body, but is not required to be included. In the Data Entry Table, input the following information for each action in the LCAP for that applicable LCAP year:

- LCAP Year: Identify the applicable LCAP Year.
- 1. Projected LCFF Base Grant: Provide the total amount of LCFF funding the LEA estimates it will receive for the coming school year, excluding the supplemental and concentration grants and the add-ons for the Targeted Instructional Improvement Grant Program and the Home to School Transportation Program, pursuant to 5 CCR Section 15496(a)(8).
  - See *EC* sections 2574 (for COEs) and 42238.02 (for school districts and charter schools), as applicable, for LCFF apportionment calculations.
- 2. Projected LCFF Supplemental and/or Concentration Grants: Provide the total amount of LCFF supplemental and concentration
  grants the LEA estimates it will receive on the basis of the number and concentration of unduplicated students for the coming school
  year.
- 3. Projected Percentage to Increase or Improve Services for the Coming School Year: This percentage will not be entered; it is calculated based on the Projected LCFF Base Grant and the Projected LCFF Supplemental and/or Concentration Grants, pursuant to 5 CCR Section 15496(a)(8). This is the percentage by which services for unduplicated pupils must be increased or improved as compared to the services provided to all students in the coming LCAP year.
- **LCFF Carryover Percentage:** Specify the LCFF Carryover Percentage identified in the LCFF Carryover Table from the prior LCAP year. If a carryover percentage is not identified in the LCFF Carryover Table, specify a percentage of zero (0.00%).
- Total Percentage to Increase or Improve Services for the Coming School Year: This percentage will not be entered; it is calculated based on the Projected Percentage to Increase or Improve Services for the Coming School Year and the LCFF Carryover —

Percentage. This is the percentage by which the LEA must increase or improve services for unduplicated pupils as compared to the services provided to all students in the coming LCAP year.

- Goal #: Enter the LCAP Goal number for the action.
- Action #: Enter the action's number as indicated in the LCAP Goal.
- Action Title: Provide a title of the action.
- **Student Group(s)**: Indicate the student group or groups who will be the primary beneficiary of the action by entering "All," or by entering a specific student group or groups.
- Contributing to Increased or Improved Services?: Type "Yes" if the action is included as contributing to meeting the increased or improved services; OR, type "No" if the action is **not** included as contributing to meeting the increased or improved services.
- If "Yes" is entered into the Contributing column, then complete the following columns:
  - Scope: The scope of an action may be LEA-wide (i.e., districtwide, countywide, or charterwide), schoolwide, or limited. An action that is LEA-wide in scope upgrades the entire educational program of the LEA. An action that is schoolwide in scope upgrades the entire educational program of a single school. An action that is limited in its scope is an action that serves only one or more unduplicated student groups.
  - Unduplicated Student Group(s): Regardless of scope, contributing actions serve one or more unduplicated student groups.
     Indicate one or more unduplicated student groups for whom services are being increased or improved as compared to what all students receive.
  - Location: Identify the location where the action will be provided. If the action is provided to all schools within the LEA, the LEA must indicate "All Schools." If the action is provided to specific schools within the LEA or specific grade spans only, the LEA must enter "Specific Schools" or "Specific Grade Spans." Identify the individual school or a subset of schools or grade spans (e.g., all high schools or grades transitional kindergarten through grade five), as appropriate.
- **Time Span**: Enter "ongoing" if the action will be implemented for an indeterminate period of time. Otherwise, indicate the span of time for which the action will be implemented. For example, an LEA might enter "1 Year," or "2 Years," or "6 Months."
- **Total Personnel**: Enter the total amount of personnel expenditures utilized to implement this action.
- Total Non-Personnel: This amount will be automatically calculated based on information provided in the Total Personnel column and the Total Funds column.

- **LCFF Funds**: Enter the total amount of LCFF funds utilized to implement this action, if any. LCFF funds include all funds that make up an LEA's total LCFF target (i.e., base grant, grade span adjustment, supplemental grant, concentration grant, Targeted Instructional Improvement Block Grant, and Home-To-School Transportation).
  - Note: For an action to contribute towards meeting the increased or improved services requirement it must include some
    measure of LCFF funding. The action may also include funding from other sources, however the extent to which an action
    contributes to meeting the increased or improved services requirement is based on the LCFF funding being used to implement
    the action.
- Other State Funds: Enter the total amount of Other State Funds utilized to implement this action, if any.
- Local Funds: Enter the total amount of Local Funds utilized to implement this action, if any.
- Federal Funds: Enter the total amount of Federal Funds utilized to implement this action, if any.
- Total Funds: This amount is automatically calculated based on amounts entered in the previous four columns.
- Planned Percentage of Improved Services: For any action identified as contributing, being provided on a Limited basis to unduplicated students, and that does not have funding associated with the action, enter the planned quality improvement anticipated for the action as a percentage rounded to the nearest hundredth (0.00%). A limited action is an action that only serves foster youth, English learners, and/or low-income students.
  - As noted in the instructions for the Increased or Improved Services section, when identifying a Planned Percentage of Improved Services, the LEA must describe the methodology that it used to determine the contribution of the action towards the proportional percentage. The percentage of improved services for an action corresponds to the amount of LCFF funding that the LEA estimates it would expend to implement the action if it were funded.
    - For example, an LEA determines that there is a need to analyze data to ensure that instructional aides and expanded learning providers know what targeted supports to provide to students who are foster youth. The LEA could implement this action by hiring additional staff to collect and analyze data and to coordinate supports for students, which the LEA estimates would cost \$165,000. Instead, the LEA chooses to utilize a portion of existing staff time to analyze data relating to students who are foster youth. This analysis will then be shared with site principals who will use the data to coordinate services provided by instructional assistants and expanded learning providers to target support to students. In this example, the LEA would divide the estimated cost of \$165,000 by the amount of LCFF Funding identified in the Data Entry Table and then convert the quotient to a percentage. This percentage is the Planned Percentage of Improved Service for the action.

# **Contributing Actions Table**

As noted above, information will not be entered in the Contributing Actions Table; however, the 'Contributing to Increased or Improved Services?' column will need to be checked to ensure that only actions with a "Yes" are displaying. If actions with a "No" are displayed or if actions that are contributing are not displaying in the column, use the drop-down menu in the column header to filter only the "Yes" responses.

# **Annual Update Table**

In the Annual Update Table, provide the following information for each action in the LCAP for the relevant LCAP year:

• Estimated Actual Expenditures: Enter the total estimated actual expenditures to implement this action, if any.

# **Contributing Actions Annual Update Table**

In the Contributing Actions Annual Update Table, check the 'Contributing to Increased or Improved Services?' column to ensure that only actions with a "Yes" are displaying. If actions with a "No" are displayed or if actions that are contributing are not displaying in the column, use the drop-down menu in the column header to filter only the "Yes" responses. Provide the following information for each contributing action in the LCAP for the relevant LCAP year:

- 6. Estimated Actual LCFF Supplemental and/or Concentration Grants: Provide the total amount of LCFF supplemental and concentration grants the LEA estimates it will actually receive based on of the number and concentration of unduplicated students in the current school year.
- Estimated Actual Expenditures for Contributing Actions: Enter the total estimated actual expenditure of LCFF funds used to implement this action, if any.
- Estimated Actual Percentage of Improved Services: For any action identified as contributing, being provided on a Limited basis only to unduplicated students, and that does not have funding associated with the action, enter the total estimated actual quality improvement anticipated for the action as a percentage rounded to the nearest hundredth (0.00%).
  - Building on the example provided above for calculating the Planned Percentage of Improved Services, the LEA in the example implements the action. As part of the annual update process, the LEA reviews implementation and student outcome data and determines that the action was implemented with fidelity and that outcomes for foster youth students improved. The LEA reviews the original estimated cost for the action and determines that had it hired additional staff to collect and analyze data and to coordinate supports for students that estimated actual cost would have been \$169,500 due to a cost of living adjustment. The LEA would divide the estimated actual cost of \$169,500 by the amount of LCFF Funding identified in the Data Entry Table and then convert the quotient to a percentage. This percentage is the Estimated Actual Percentage of Improved Services for the action.

# **LCFF Carryover Table**

• **9. Estimated Actual LCFF Base Grant**: Provide the total amount of LCFF funding the LEA estimates it will receive for the current school year, excluding the supplemental and concentration grants and the add-ons for the Targeted Instructional Improvement Grant Program and the Home to School Transportation Program, pursuant to 5 *CCR* Section 15496(a)(8).

• 10. Total Percentage to Increase or Improve Services for the Current School Year: This percentage will not be entered. The percentage is calculated based on the amounts of the Estimated Actual LCFF Base Grant (9) and the Estimated Actual LCFF Supplemental and/or Concentration Grants (6), pursuant to 5 CCR Section 15496(a)(8), plus the LCFF Carryover – Percentage from the prior year. This is the percentage by which services for unduplicated pupils must be increased or improved as compared to the services provided to all students in the current LCAP year.

## **Calculations in the Action Tables**

To reduce the duplication of effort of LEAs, the Action Tables include functionality such as pre-population of fields and cells based on the information provided in the Data Entry Table, the Annual Update Summary Table, and the Contributing Actions Table. For transparency, the functionality and calculations used are provided below.

## **Contributing Actions Table**

- 4. Total Planned Contributing Expenditures (LCFF Funds)
  - This amount is the total of the Planned Expenditures for Contributing Actions (LCFF Funds) column
- 5. Total Planned Percentage of Improved Services
  - o This percentage is the total of the Planned Percentage of Improved Services column
- Planned Percentage to Increase or Improve Services for the coming school year (4 divided by 1, plus 5)
  - This percentage is calculated by dividing the Total Planned Contributing Expenditures (4) by the Projected LCFF Base Grant (1), converting
    the quotient to a percentage, and adding it to the Total Planned Percentage of Improved Services (5).

### **Contributing Actions Annual Update Table**

Pursuant to *EC* Section 42238.07(c)(2), if the Total Planned Contributing Expenditures (4) is less than the Estimated Actual LCFF Supplemental and Concentration Grants (6), the LEA is required to calculate the difference between the Total Planned Percentage of Improved Services (5) and the Total Estimated Actual Percentage of Improved Services (7). If the Total Planned Contributing Expenditures (4) is equal to or greater than the Estimated Actual LCFF Supplemental and Concentration Grants (6), the Difference Between Planned and Estimated Actual Percentage of Improved Services will display "Not Required."

- 6. Estimated Actual LCFF Supplemental and Concentration Grants
  - This is the total amount of LCFF supplemental and concentration grants the LEA estimates it will actually receive based on of the number and concentration of unduplicated students in the current school year.
- 4. Total Planned Contributing Expenditures (LCFF Funds)
  - o This amount is the total of the Last Year's Planned Expenditures for Contributing Actions (LCFF Funds)

- 7. Total Estimated Actual Expenditures for Contributing Actions
  - o This amount is the total of the Estimated Actual Expenditures for Contributing Actions (LCFF Funds)
- Difference Between Planned and Estimated Actual Expenditures for Contributing Actions (Subtract 7 from 4)
  - This amount is the Total Estimated Actual Expenditures for Contributing Actions (7) subtracted from the Total Planned Contributing Expenditures (4)
- 5. Total Planned Percentage of Improved Services (%)
  - o This amount is the total of the Planned Percentage of Improved Services column
- 8. Total Estimated Actual Percentage of Improved Services (%)
  - This amount is the total of the Estimated Actual Percentage of Improved Services column
- Difference Between Planned and Estimated Actual Percentage of Improved Services (Subtract 5 from 8)
  - This amount is the Total Planned Percentage of Improved Services (5) subtracted from the Total Estimated Actual Percentage of Improved Services (8)

### **LCFF Carryover Table**

- 10. Total Percentage to Increase or Improve Services for the Current School Year (6 divided by 9 + Carryover %)
  - This percentage is the Estimated Actual LCFF Supplemental and/or Concentration Grants (6) divided by the Estimated Actual LCFF Base Grant (9) plus the LCFF Carryover Percentage from the prior year.
- 11. Estimated Actual Percentage of Increased or Improved Services (7 divided by 9, plus 8)
  - This percentage is the Total Estimated Actual Expenditures for Contributing Actions (7) divided by the LCFF Funding (9), then converting the quotient to a percentage and adding the Total Estimated Actual Percentage of Improved Services (8).
- 12. LCFF Carryover Dollar Amount LCFF Carryover (Subtract 11 from 10 and multiply by 9)
  - o If the Estimated Actual Percentage of Increased or Improved Services (11) is less than the Estimated Actual Percentage to Increase or Improve Services (10), the LEA is required to carry over LCFF funds.

The amount of LCFF funds is calculated by subtracting the Estimated Actual Percentage to Increase or Improve Services (11) from the Estimated Actual Percentage of Increased or Improved Services (10) and then multiplying by the Estimated Actual LCFF Base Grant (9). This amount is the amount of LCFF funds that is required to be carried over to the coming year.

- 13. LCFF Carryover Percentage (12 divided by 9)
  - This percentage is the unmet portion of the Percentage to Increase or Improve Services that the LEA must carry over into the coming LCAP year. The percentage is calculated by dividing the LCFF Carryover (12) by the LCFF Funding (9).

California Department of Education January 2022